

2014 - 2015



ISAF Publications:



The Racing Rules of Sailing




Case and Call Book



Equipment Rules of Sailing



ISAF Offshore Special Regulations



Guide to Offshore Personal Safety



Coaching Fundamentals



Beginners Guide to Kiteboarding

For latest releases and to purchase further titles see sailing.org/shop

THE ISAF OFFSHORE SPECIAL REGULATIONS

for 2014 - 2015

Governing Offshore Racing for Monohulls & Multihulls

Structural Features · Yacht Equipment Personal Equipment · Training

International Sailing Federation

Offshore Racing Environmental Code

ISAF is committed to the promotion of care for the environment. In offshore racing we will

- use holding tanks where fitted and empty at a pump-out station or more than 3 miles offshore
- in the bilges use oil collection pads and dispose properly ashore
- use environmentally-friendly cleaning products suitable for the marine environment
- retain garbage on board for recycling or disposal ashore except on a long voyage when biodegradable waste may be discharged overboard
- avoid the use of 2-stroke engines (except advanced models with pollution control)
- use solar, water power or wind charging when appropriate
- use shore toilets when in port
- · observe IMO guidelines on biofouling

Published by ISAF (UK) Ltd., Southampton, UK © ORC Ltd. 2002, all amendments from 2003 © International Sailing Federation, (IOM) Ltd. Revision December 2013

ISAF (UK) Ltd, Ariadne House, Town Quay, Southampton, SO31 2AQ, UK

CONTENTS

Section 2 Section 3	Application and Definitions Application and General Requirements Structural Features, Stability, Fixed Equipment Portable Equipment and Supplies for the Boat	4 8 10 35
Section 5 Section 6	Personal Equipment Training	53 58
	es A parts I and II are minimum standards; B to H are advisory; M are minimum standards. Minimum Specifications for Yachtsmen's Liferafts	
Aparti	(valid for liferafts manufactured before 1/2003)	60
A part II	Minimum Specifications for Yachtsmen's Liferafts	62
B C	A guide to ISO and other standards Standard Inspection Card	63 66
D	Quickstop and Lifesling	69
Ē	Hypothermia	75
F	Drogues	79
G	Training	81
Н	ISAF Code for the organisation of Oceanic Races	97
J	Category 5 for inshore racing	101
K	Minimum specification for yachts fitted with Moveable	
	and Variable Ballast	106
L	Category 6 for inshore racing	108
M	Hull Construction Standards (Scantlings)	110
N	Model First Aid Training Course	112
Alphabetic	cal Index	115

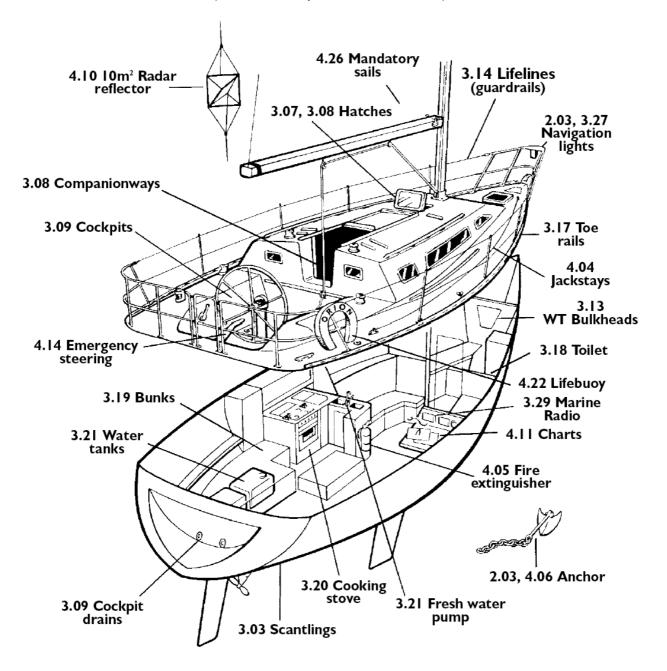
The Special Regulations Sub-committee was created in 1967 by the newly formed Offshore Rule Co-ordinating Committee, later the Offshore Racing Congress.

As offshore racing extended into round-the world and multihull activities, so too did the scope of Special Regulations, which now cover racing in seven categories.

Interpretations, amendments, and also extract files for particular categories and boat types, are available on the ISAF web site (www.sailing.org/specialregs).

DIAGRAMMATIC GUIDE

(see also alphabetical index)



JANUARY 2014 - DECEMBER 2015

Copyright:

When reprinting these regulations National Authorities and Race Organizers should:-

- request copyright permission from ISAF and ORC Ltd (normally given free of charge)
- Display a copyright acknowledgement with the reprint
- make any amendments by deleting contrary provisions and indicating that changes have been made
- Supply a copy of the reprint to each of ISAF and ORC Ltd

Official interpretations shall take precedence over these Special Regulations and will be indexed, numbered, dated and displayed on the ISAF web site www.sailing.org/specialregs

Language & Abbreviations Used:

Mo - Monohull, Mu - Multihull

** - means the item applies to all types of yacht in all Categories

except 5 for which see Appendix J or 6 for which see

Appendix L.

Sidebar - A side bar indicates a significant change in 2014
 Italics - Guidance notes and recommendations are in italics

The use of the masculine gender shall be taken to mean either gender

Administration:

The Offshore Special Regulation are administered by the ISAF Special Regulation Sub-committee whose terms of reference are as follows: (www.sailing.org/regulations)

ISAF Regulation 6.8.8.3 - The Special Regulations Sub-committee shall:

- (a) be responsible for the maintenance, revision and changes to the ISAF Offshore Special Regulations governing offshore racing, under licence from ORC Ltd. Such changes shall be biennial with revised editions published in January of each even year, except that matters of an urgent nature affecting safety may be dealt with by changes to the Regulations on a shorter time scale;
- (b) monitor developments in offshore racing relative to the standards of safety and seaworthiness

For the committee members names and contact details please refer to the ISAF yearbook.

Any queries please E-Mail: technical@isaf.co.uk

SECTION 1 - FUNDAMENTAL AND DEFINITIONS

1.01 Purpose and Use	
1.01.1 It is the purpose of these Special Regulations to establish uniform minimum equipment, accommodation and training standards for monohull and multihull yachts racing offshore. A Proa is excluded from these regulations.	**
1.01.2 These Special Regulations do not replace, but rather supplement, the requirements of governmental authority, the Racing Rules and the rules of Class Associations and Rating Systems. The attention of persons in charge is called to restrictions in the Rules on the location and movement of equipment.	**
 1.01.3 These Special Regulations, adopted internationally, are strongly recommended for use by all organizers of offshore races. Race Committees may select the category deemed most suitable for the type of race to be sailed. 1.02 Responsibility of Person in Charge 	**
	**
1.02.1 The safety of a yacht and her crew is the sole and inescapable responsibility of the person in charge who must do his best to ensure that the yacht is fully found, thoroughly seaworthy and manned by an experienced crew who have undergone appropriate training and are physically fit to face bad weather. He must be satisfied as to the soundness of hull, spars, rigging, sails and all gear. He must ensure that all safety equipment is properly maintained and stowed and that the crew know where it is kept and how it is to be used. He shall also nominate a person to take over the responsibilities of the Person in Charge in the event of his incapacitation.	
1.02.2 Neither the establishment of these Special Regulations, their use by race organizers, nor the inspection of a yacht under these Special Regulations in any way limits or reduces the complete and unlimited responsibility of the person in charge.	**
Page - 4 -	

	Category
1.02.3 Decision to race -The responsibility for a yacht's decision to participate in a race or to continue racing is hers alone - RRS Fundamental Rule 4.	
1.03 Definitions, Abbreviations, Word Usage	
1.03.1 Definitions of Terms used in this document	**

1.03.1 Definitions of Terms used in this document TABLE 1

Age Date	Month/year of first launch
AIS	Automatic Identification Systems
CEN	Comité Européen de Normalisation
CPR	Cardio-Pulmonary Resuscitation
Coaming	Includes the transverse after limit of the cockpit over which water would run in the event that when the yacht is floating level the cockpit is flooded or filled to overflowing.
DSC	Digital Selective Calling
EN	European Norm
EPFS	Electronic Position-Fixing System
EPIRB	Emergency Position-Indicating Radio Beacon
FA Station	The transverse station at which the upper corner of the transom meets the sheerline.
Foul- Weather Suit	A foul weather suit is clothing designed to keep the wearer dry and maybe either a jacket and trousers worn together, or a single garment comprising jacket and trousers.
GMDSS	Global Maritime Distress & Safety System
GNSS	Global Navigation Satellite System
GPIRB	EPIRB, with integral GPS position- fixing
ITU	International Telecommunications Union
GPS	Global Positioning System
Hatch	The term hatch includes the entire hatch assembly and also the lid or

Category

	cover as part of that assembly (the part itself may be described as a hatch).				
INMARSAT	This is Inmarsat Global Limited, the private company that provides GMDSS satellite distress and safety communications, plus general communications via voice, fax and data				
IMO	International Maritime Organisation				
IMSO	The International Mobile Satellite Organisation, the independent, intergovernmental organisation that oversees Inmarsat's performance of its Public Service Obligations for the GMDSS and reports on these to IMO				
ISAF	International Sailing Federation.				
ISO	International Standard or International Organization for Standardization.				
Lifeline	Rope or wire line rigged as guardrail / guardline around the deck				
LOA	Length overall not including pulpits, bowsprits, boomkins etc.				
LWL	(Length of) loaded waterline				
Monohull	Yacht in which the hull depth in any section does not decrease towards the centre-line.				
Moveable Ballast	Lead or other material including water which has no practical function in the boat other than to increase weight and/or to influence stability and/or trim and which may be moved transversely but not varied in weight while a boat is racing.				
ORC	Offshore Racing Congress (formerly Offshore Racing Council)				
OSR	Offshore Special Regulation(s)				
Permanently Installed	Means the item is effectively built-in by e.g. bolting, welding, glassing etc. and may not be removed for or during racing.				

Category

PLB	Personal Locator Beacon		
Proa	Asymmetric Catamaran		
RRS	ISAF - Racing Rules of Sailing		
SAR	Search and Rescue		
SART	Search and Rescue Transponder		
Series Date	Month & Year of first launch of the first yacht of the production series		
SOLAS	Safety of Life at Sea Convention		
Safety Line	A tether used to connect a safety harness to a strong point		
Securely Fastened	Held strongly in place by a method (eg rope lashings, wing-nuts) which will safely retain the fastened object in severe conditions including a 180 degree capsize and allows for the item to be removed and replaced during racing		
Static Ballast	Lead or other material including water which has no practical function in the boat other than to increase weight and/or to influence stability and/or trim and which may not be moved or varied in weight while a boat is racing.		
Static Safety Line	A safety line (usually shorter than a safety line carried with a harness) kept clipped on at a work-station		
Variable Ballast	Water carried for the sole purpose of influencing stability and/or trim and which may be varied in weight and/or moved while a boat is racing.		

- 1.03.2 The words "shall" and "must" are mandatory, and "should" and "may" are permissive.
- 1.03.3 The word "yacht" shall be taken as fully interchangeable with the word "boat".

**

**

Category

SECTION 2 - APPLICATION & GENERAL REQUIREMENTS

2.01	Categories of Events	
	In many types of race, ranging from trans-oceanic sailed under adverse conditions to short-course day races sailed in protected waters, six categories are established, to provide for differences in the minimum standards of safety and accommodation required for such varying circumstances:	**
2.01.1	Category 0	
	Trans-oceanic races, including races which pass through areas in which air or sea temperatures are likely to be less than 5 degrees Celsius other than temporarily, where yachts must be completely self-sufficient for very extended periods of time, capable of withstanding heavy storms and prepared to meet serious emergencies without the expectation of outside assistance.	MoMu,0
2.01.2	Category 1	
	Races of long distance and well offshore, where yachts must be completely self-sufficient for extended periods of time, capable of withstanding heavy storms and prepared to meet serious emergencies without the expectation of outside assistance.	MoMu,1
2.01.3	Category 2	
	Races of extended duration along or not far removed from shorelines or in large unprotected bays or lakes, where a high degree of self-sufficiency is required of the yachts.	MoMu,2
2.01.4	Category 3	
	Races across open water, most of which is relatively protected or close to shorelines.	MoMu,3
2.01.5	Category 4	
	Short races, close to shore in relatively warm or protected waters normally held in daylight.	MoMu,4
2.01.6	Category 5 - for inshore racing	
	Please refer to Appendix J where Special Regulations for Category 5 are given in full. The symbol " ** " does not include Category 5.	
	Page - 8 -	

		Category
	Category 6 - for inshore racing Please refer to Appendix L where Special Regulations for Category 6 are given in full. The symbol " ** " does not include Category 6	
2.02	Inspection	
0.00	A yacht may be inspected at any time. If she does not comply with these Special Regulations her entry may be rejected, or she will be liable to disqualification or such other penalty as may be prescribed by the national authority or the race organizers.	**
2.03	General Requirements	
2.03.	All equipment required by Special Regulations shall:-	**
	a) function properly	**
	b) be regularly checked, cleaned and serviced	**
	 c) when not in use be stowed in conditions in which deterioration is minimised 	
	d) be readily accessible	**
	e) be of a type, size and capacity suitable and adequate for the intended use and size of the yacht.	**
2.03.2	2 Heavy items:	
	a) ballast, ballast tanks and associated equipment shall be permanently installed	**
	b) heavy movable items including e.g. batteries, stoves, gas bottles, tanks, toolboxes and anchors and chain shall be securely fastened	**
	 c) heavy items for which fixing is not specified in Special Regulations shall be permanently installed or securely fastened, as appropriate 	**
2.03.3	3 When to show navigation lights	**
	 a) navigation lights (OSR 3.27) shall be shown as required by the International Regulations for Preventing Collision at Sea, (Part C and Technical Annex 1). All yachts shall exhibit sidelights and a sternlight at the required times. 	**

Category

SECTION 3 - STRUCTURAL FEATURES, STABILITY, FIXED EQUIPMENT

3.01	Strength of Build, Ballast and Rig	
	Yachts shall be strongly built, watertight and, particularly with regard to hulls, decks and cabin trunks capable of withstanding solid water and knockdowns. They must be properly rigged and ballasted, be fully seaworthy and must meet the standards set forth herein. Shrouds shall never be disconnected.	**
3.02	Watertight Integrity of a Hull	
3.02.1	A hull, including, deck, coach roof, windows, hatches and all other parts, shall form an integral, essentially watertight unit and any openings in it shall be capable of being immediately secured to maintain this integrity.	**
3.02.2	Centreboard and daggerboard trunks and the like shall not open into the interior of a hull except via a watertight inspection/maintenance hatch of which the opening shall be entirely above the waterline of the yacht floating level in normal trim.	**
3.02.3	A canting keel pivot shall be completely contained within a watertight enclosure which shall comply with OSR 3.02.2. Access points in the watertight enclosure for control and actuation systems or any other purpose shall comply with OSR 3.02.1.	**
3.02.4	Moveable ballast systems shall be fitted with a manual control and actuation secondary system which shall be capable of controlling the full sailing load of the keel in the event of failure of the primary system. Such failures would include electrical and hydraulic failure and mechanical failure of the components and the structure to which it mounts. The system must be capable of being operational quickly and shall be operable at any angle of heel. It would be desirable if this system was capable of securing the keel on the centreline.	**
	Page - 10 -	

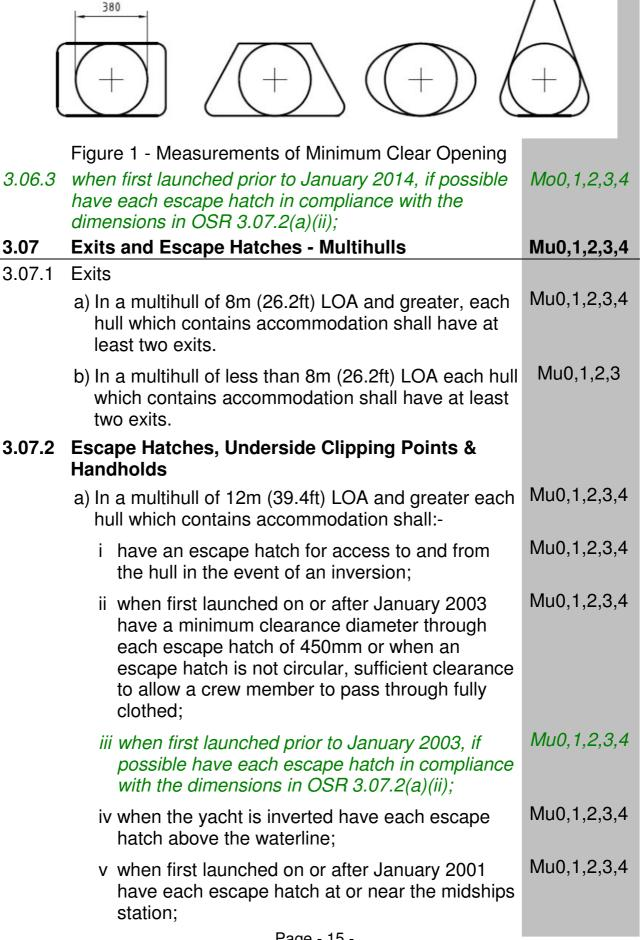
-	10/11 Off biford of Leff L REGUL/11101(0)	Category
3.03	Hull Construction Standards (Scantlings)	MoMu0,1,2
3.03.1	 a) A yacht of less than 24m in hull length (measured in accordance with ISO 8666) with the earliest of Age or Series Date on or after 1 January 2010 shall have: been designed, built and maintained in accordance with the requirements of ISO 12215 Category A * on board a certificate of building plan review from a notified body recognized by ISAF. on board a declaration signed and dated by the builder to confirm the yacht is built in accordance with the plans reviewed by the Notified Body. 	Mo0,1,2
	 b) A yacht of 24m in hull length and over (measured in accordance with ISO 8666) with the earliest of Age or Series Date on or after 1 January 2010 shall have: been designed, built and maintained in accordance with the requirements of a Classification Society recognized by ISAF on board a certificate of building plan review from a Classification Society recognized by ISAF on board a declaration signed and dated by the builder to confirm the yacht is built in accordance with the plans reviewed by the Classification Society . 	Mo0,1,2
3.03.2	 a) A yacht of less than 24m in hull length (measured in accordance with ISO 8666), with the earliest of Age or Series Date on or after 1 January 2010, if subject to any significant repair or modification to the hull, deck, coachroof, keel or appendages on or after the 1 January 2010, shall have • the repair or modification designed and built in accordance with ISO 12215 Category A* • on board a certificate of building plan review for the repair or modification from a notified body recognized by ISAF • on board a declaration signed and dated by the builder to confirm that the repair or modification is in accordance with the requirements of ISO 12215 Category A * 	Mo0,1,2
	Page 11	

	ISAL OF SHORE SI ECIAL REGULATIONS	Category
	 b) A yacht of 24m in hull length and over (measured in accordance with ISO 8666), with the earliest of Age or Series Date on or after 1 January 2010, if subject to any significant repair or modification to the hull, deck, coachroof, keel or appendages on or after the 1 January 2010, shall have the repair or modification designed and built in accordance with the requirements of a Classification Society recognized by ISAF on board a certificate of building plan review for the repair or modification from a Classification Society recognized by ISAF on board a declaration signed and dated by the builder to confirm that the repair or modification is 	
	in accordance with the plans reviewed by the Classification Society.	
3.03.3	In cases when a builder no longer exists a race organizer or class rules may accept a signed statement by a naval architect or other person familiar with the requirements of 3.031 and 3.03.2 above and in lieu of the builders declaration required by 3.031 and 3.03.2 above.	Mo0,1,2
3.03.4	A monohull with the earliest of Age or Series Date before the 1 January 2010 shall comply with 3.03.1, 3.03.2 and 3.03.3 above or with appendix M to these OSR. A multihull shall comply with appendix M to these OSR.	MoMu0,1,2
2 02 5	* or as from time to time specified by ISAF	Ma0 1 0 0 1
3.03.5	Regular inspection of the keel and keel/hull attachment structure are strongly recommended	Mo0,1,2,3,4
3.04	Stability - Monohulls	Mo0,1,2,3,4
3.04.1	Either with, or without, reasonable intervention from the crew a yacht shall be capable of self-righting from an inverted position. Self-righting shall be achievable whether or not the rig is intact.	Mo0
	a) When there is a moveable or variable ballast system, written instructions on how to right the boat after a capsize shall be prominently and clearly displayed. All persons on board shall have a thorough knowledge of the righting procedures	Mo0
3.04.2	A yacht shall be designed and built to resist capsize.	Mo0,1,2,3,4
	Page - 12 -	

-			IAL KEGU		Category
3.04.3	Yachts shall demo 12217-2*, either by certification (havin- designer's declara	Mo0,1,2,3			
	follows:				
	TABLE 3 ISO Category	A		В	
	OSR Category	1-2		3	
	* The latest effective be used unless the previous version				
3.04.4	accordance with 3 specified by the ra	.04.3, a yach ce organiser,	t shall provide either:	de, as	MoMu0,1,2,3
	a) the stability inc		RC Rating S	System or	
	b) IRC SSS Base		la		
	c) STIX and AVS TABLE 4	values as be	IOW		
0	SR Category	0	1	2	3
	Stability Index min	120	115	110	103
SSS	Base Value min.	35	35	28	15
	STIX min.	32	32	32	23
	AVS min.	130 - 0.002*m	130 - 0.002*m	130 - 0.002*m	130 - 0.005*m
	Where "m" is the noperating condition	nass of the bo	oat in the mi	nimum	0.003 111
3.04.5	A race organizer s minimum stability	•	•		Mo4
3.04.6	S Use of the ISO or any other index does not guarantee total safety or total freedom of risk from capsize or sinking. Mo0				
3.04.7	For boats with movemethod in OSR 3.0 additional requirem	Mo0,1,2,3,4			
3.04.8	3.04.8 Tanks for variable ballast shall be permanently installed and shall be provided with a system of isolating valves and pump(s) capable of manual operation at any angle of heel. A plan of the plumbing system shall be displayed aboard the boat.				Mo0,1,2,3,4
3.04.9	A boat fitted with n	Mo0,1,2,3,4			

-		Category
	shall have a maximum static heel angle in the condition of Light Craft Condition (see ISO 12217-2) with moveable ballast moved fully to one side and variable ballast in the condition that produces maximum angle of heel of not greater than 35 degrees.	
3.05	Stability and Flotation - Multihulls	Mu0,1,2,3,4
3.05.1	Attention is drawn to ISO 12217-2. Adequate watertight bulkheads and compartments (which may include permanently installed flotation material) in each hull shall be provided to ensure that a multihull is effectively unsinkable and capable of floating in a stable position with at least half the length of one hull flooded. (see OSR 3.13.2).	Mu0,1,2,3,4 Mu0,1,2,3,4
3.05.2	Multihulls built on or after Jan 1999 shall in every hull without accommodation be divided at intervals of not more than 4m (13ft 3") by one or more transverse watertight bulkheads	Mu0,1,2,3,4
3.05.3	A yacht shall be designed and built to resist capsize.	Mu0,1,2,3,4
3.06	Exits - Monohulls	Mo0,1,2,3,4
3.06.1	Yachts of LOA of 8.5 m (28 ft) and over with age or series date after January 1995 and after shall have at least two exits. At least one exit shall be located forward of the foremost mast except where structural features prevent its installation.	Mo0,1,2,3,4
3.06.2	Yachts first launched on or after January 2014 have a hatch with the following minimum clear openings in compliance with ISO 9094: - Circular shape: diameter 450mm; - Any other shape: minimum dimension of 380mm and minimum area of 0.18m2. The dimension must be large enough to allow for a 380mm diameter circle to be inscribed. The measurement of the minimum clear opening is illustrated in Figure 1.	Mo0,1,2,3,4

Category



_	ISAL OLI SHORE SI ECIAE REGULATIONS	Category
	vi in a catamaran first launched on or after January 2003 have each escape hatch on the side nearest the vessel's central axis.	
	b) A trimaran of 12m (39.4ft) LOA and greater first launched on or after 1/03 shall have at least two escape hatches in compliance with the dimensions in OSR 3.07.2(a) (ii)	Mu0,1,2,3,4
	 c) Each escape hatch must have been opened both from inside and outside within 6 months prior to an intended race 	Mu0,1,2,3,4
	d) A multihull shall have on the underside appropriate handholds/clipping points sufficient for all crew (on a trimaran these shall be around the central hull).	Mu0,1,2,3,4
	e) A catamaran first launched on or after 1/03 with a central nacelle shall have on the underside around the central nacelle, handholds of sufficient capacity to enable all persons on board to hold on and/or clip on securely	Mu0,1,2,3,4
	f) In a catamaran with a central nacelle, it is recommended that each hull has an emergency refuge, accessible via a special hatch in the side of the hull nearest the vessel's central axis, which hatch may be opened and closed from the inside and outside	Mu0,1,2,3,4
3.07.3	A multihull of less than 12m (39.4ft) LOA shall either have escape hatches in compliance with OSR 3.07.2 (a)(b) and (c)or shall comply with OSR 3.07.3 (a) and (b):	Mu2,3,4
	 a) each hull which contains accommodation shall have, for the purpose of cutting an escape hatch, appropriate tools kept ready for instant use adjacent to the intended cutting site. Each tool shall be secured to the vessel by a line and a clip, and 	Mu2,3,4
	b) in each hull at a station where an emergency hatch may be cut, the cutting line shall be clearly marked both inside and outside with an outline and the words ESCAPE CUT HERE	Mu2,3,4
	Page - 16 -	

		Category
3.08	Hatches & Companionways	
3.08.1	No hatch forward of the maximum beam station, other than a hatch in the side of a coachroof, shall open in such a way that the lid or cover moves into the open position towards the interior of the hull (excepting ports having an area of less than 0.071m2 (110 sq in)).	**
3.08.2	located on the side of the coachroof, opening into the interior of the boat ,and of area greater than 0.071m2 shall comply with ISO12216 design category A and be clearly labelled and used in accordance with the following instruction: "NOT TO BE OPENED AT SEA" Attention is drawn to SR 3.02.1	**
3.08.3	A hatch shall be:	Ma0 1 0 0 4
	a) so arranged as to be above the water when the hull is heeled 90 degrees. Hatches over lockers that open to the interior of the vessel shall be included in this requirement. A yacht may have a maximum of four (two on each side of centerline) hatches that do not conform to this requirement, provided that the opening of each is less than 0.071 sq m (110 sq in). Effective for boats of a series begun after January 1, 2009, a written statement signed by the designer or other person who performed the downflooding analysis shall be carried on board. For purposes of this rule the vessel's displacement condition for the analysis shall be the Light Craft Condition LCC (in conformity with 6.3 of the EN ISO 8666 standard and 3.5.1 of the EN ISO12217-2 standard).	
	b) permanently attached	**
	 c) capable of being firmly shut immediately and remaining firmly shut in a 180 degree capsize (inversion) 	**
3.08.4	A companionway hatch shall:	
	 a) be fitted with a strong securing arrangement which shall be operable from the exterior and interior including when the yacht is inverted 	**
	b) have any blocking devices:	
	Page - 17 -	

		Category
	 i capable of being retained in position with the hatch open or shut 	**
	ii whether or not in position in the hatchway, secured to the yacht (e.g. by lanyard) for the duration of the race, to prevent their being lost overboard	**
	iii permit exit in the event of inversion	**
3.08.5	If the companionway extends below the local sheerline and the boat has a cockpit opening aft to the sea the boat shall comply with one of the following:	Mo0,1,2,3,4
	 a) the companionway sill shall not extend below the local sheerline. Or 	Mo0,1,2,3,4
	b) be in full compliance with all aspects of ISO 11812 to design category A	Mo0,1,2,3,4
3.08.6	For boats with a cockpit closed aft to the sea where the companionway hatch extends below the local sheerline, the companionway shall be capable of being blocked off up to the level of the local sheerline, provided that the companionway hatch shall continue to give access to the interior with the blocking devices (e.g. washboards) in place	Mo0,1,2,3,4
3.08.7	A companionway hatch extending below the local sheerline and shall comply with either (a) or (b):	Mu0,1,2,3,4
	 a) be capable of being blocked off up to the level of the local sheerline, whilst giving access to the interior with the blocking devices (e.g. washboards) in place with a minimum sill height of 300 mm. 	Mu0,1,2,3,4
	b) i A companionway hatch shall be in compliance with ISO 11812 – Watertight cockpits and quick-draining cockpits to design category A	Mu0,1,2,3
	ii A companionway hatch shall be in compliance with ISO 11812 – Watertight cockpits and quick- draining cockpits to design category B	Mu4
3.09	Cockpits - Attention is Drawn to ISO 11812	
3.09.1	Cockpits shall be structurally strong, self-draining quickly by gravity at all angles of heel and permanently incorporated as an integral part of the hull.	**
	Page - 18 -	

		Category
3.09.2	Cockpits must be essentially watertight, that is, all openings to the hull must be capable of being strongly and rigidly secured	**
3.09.3	A bilge pump outlet pipe shall not be connected to a cockpit drain. See OSR 3.09.8 for cockpit drain minimum sizes	**
3.09.4	A cockpit sole shall be at least 2% LWL above LWL (or in IMS yachts first launched before 1/03, at least 2% L above LWL)	**
3.09.5	A bow, lateral, central or stern well shall be considered a cockpit for the purposes of OSR 3.09	**
3.09.6	In cockpits opening aft to the sea structural openings aft shall be not less in area than 50% maximum cockpit depth x maximum cockpit width.	**
3.09.7	Cockpit Volume	

TABLE 5

earliest of age or series date	detail	race category
before April 1992	the total volume of all cockpits below lowest coamings shall not exceed 6% (LWL x maximum beam x freeboard abreast the cockpit).	MoMu0,1
before April 1992	the total volume of all cockpits below lowest coamings shall not exceed 9% (LWL x maximum beam x freeboard abreast the cockpit).	MoMu2,3,4
April 1992 and after	as above for the appropriate category except that "lowest coamings" shall not include any aft of the FA station and no extension of a cockpit aft of the working deck shall be included in calculation of cockpit volume	**
Note	IMS measured boats may instead of the terms LWL, maximum beam, freeboard abreast the cockpit, use the IMS terms L, B and FA.	**

3.09.8 Cockpit Drains

See OSR 3.09.1. Cockpit drain cross section area (after allowance for screens if fitted) shall be:-

a) in yachts with earliest of age or series date before 1/72 or in any yacht under 8.5m (28ft) LOA - at least that of 2 x 25mm diameter (one inch)

	15711 OTTSTICKE STEETAE RECEETITIONS	Category
	unobstructed openings or equivalent	
	b) in yachts with earliest of age or series date 1/72 and later - at least that of 4 x 20mm diameter (3/4 inch) unobstructed openings or equivalent	**
3.10	Sea Cocks or Valves	
	Sea cocks or valves shall be permanently installed on all through-hull openings below the waterline except integral deck scuppers, speed indicators, depth finders and the like, however a means of closing such openings shall be provided.	**
3.11	Sheet Winches	**
3.12	Sheet winches shall be mounted in such a way that an operator is not required to be substantially below deck. Mast Step	^^
	The heel of a keel stepped mast shall be securely fastened to the mast step or adjoining structure.	**
3.13	Watertight Bulkheads	
	multihulls also see OSR 3.05	Mu0,1,2,3,4
3.13.1	A hull shall have either a watertight "crash" bulkhead within 15% of LOA from the bow and abaft the forward end of LWL, or permanently installed closed-cell foam buoyancy effectively filling the forward 30% LOA of the hull.	Mo0 Mu0,1,2,3,4
3.13.2	Any required watertight bulkhead shall be strongly built to take a full head of water pressure without allowing any leakage into the adjacent compartment.	Mo0 Mu0,1,2,3,4
3.13.3	A yacht shall have at least two watertight transverse main bulkheads in addition to any bulkheads positioned within the forward and aft 15 percent of the boat's LOA.	Mo0
3.13.4	Outside deck access for inspection and pumping shall be provided to every watertight compartment terminated by a hull section bulkhead, except that deck access to extreme end "crash" compartments is not required.	Mo0
3.13.5	An access hatch shall be provided in every required watertight bulkhead (except a "crash" bulkhead). The access hatch shall have means of watertight closure permanently attached to the main panel, or lid, or	Mo0
	Page - 20 -	

	ISAL OLISHORE SI ECIAL REGULATIONS	Category
	cover of the hatch. The closure shall not require tools to operate.	
	a) An access hatch should be capable of being securely shut within 5 seconds	Mo0
3.13.6	It is strongly recommended that:	Mo0
	 a) an extreme end "crash" bulkhead should be provided at the stern. If practicable the aft "crash" bulkhead should be forward of the rudder post. 	Mo0
	b) after flooding any one major compartment, a yacht should be capable of providing shelter and sustenance for a full crew for 2 weeks in an essentially dry compartment having direct access to the deck	Mo0
	c) compartments between watertight bulkheads should be provided with a means of manually pumping out from within the hull from a position outside the compartment	Mo0
3.14	Pulpits, Stanchions, Lifelines	
3.14.1	When due to the particular design of a multihull it is impractical to precisely follow Special Regulations regarding pulpits, stanchions, lifelines, the regulations for monohulls shall be followed as closely as possible with the aim of minimising the risk of people falling overboard.	Mu0,1,2,3,4,
3.14.2	Lifeline deflection shall not exceed the following:	**
	a) When a deflecting force of 40N is applied to a lifeline midway between supports of an upper or single lifeline, the lifeline shall not deflect more than 50mm. This measurement shall be taken at the widest span between supports that are aft of the mast.	**
	b) When a deflecting force of 40N is applied midway between supports of an intermediate lifeline of all spans that are aft of the mast, deflection shall not exceed 120mm from a straight line between the stanchions.	**
3.14.3	The following shall be provided:	**
	a) a bow pulpit with vertical height and openings essentially conforming to Table 7. Bow pulpits may	Mo0,1,2,3,4

Category

be open but the opening between the pulpit and any part of the boat shall never be greater than 360mm (14.2") (this requirement shall be checked by presenting a 360mm (14.2") circle inside the opening)

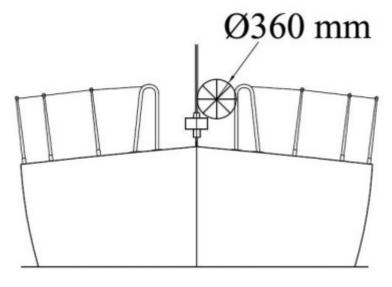


Figure 2 - Diagram Showing Pulpit Opening

- b) a stern pulpit, or lifelines arranged as an adequate substitute, with vertical openings conforming to Table 7
- c) lifelines (guardlines) supported on stanchions, which, with pulpits, shall form an effectively continuous barrier around a working deck for manoverboard prevention. Lifelines shall be permanently supported at intervals of not more than 2.20m (86.6") and shall not pass outboard of supporting stanchions
- d) upper rails of pulpits at no less height above the working deck than the upper lifelines as in Table 7
- e) Openable upper rails in bow pulpits shall be secured shut whilst racing
- f) Pulpits and stanchions shall be permanently installed. When there are sockets or studs, these shall be through-bolted, bonded or welded. The pulpit(s) and/or stanchions fitted to these shall be mechanically retained without the help of the lifelines. Without sockets or studs, pulpits and/or stanchions shall be through-bolted, bonded or

Mo0,1,2,3,4

.....

**

**

**

	Category
welded	
g) The bases of pulpits and stanchions shall not be further inboard from the edge of the appropriate working deck than 5% of maximum beam or 150 mm (6 in), whichever is greater.	**
h) Stanchion or pulpit or pushpit bases shall not be situated outboard of a working deck. For the purpose of this rule the base shall be taken to include a sleeve or socket into which the tube is fitted but shall exclude a baseplate which carries fixings into the deck or hull.	**
 i) Provided the complete lifeline enclosure is supported by stanchions and pulpit bases effectively within the working deck, lifeline terminals and support struts may be fixed to a hull aft of the working deck 	**
j) Lifelines need not be fixed to a bow pulpit if they terminate at, or pass through, adequately braced stanchions set inside and overlapping the bow pulpit, provided that the gap between the upper lifeline and the bow pulpit does not exceed 150 mm (6 in).	**
k) Lifelines shall be continuous and fixed only at (or near) the bow and stern. However a bona fide gate shall be permitted in the lifelines on each side of a yacht. Except at its end fittings, the movement of a lifeline in a fore-and-aft direction shall not be constrained. Temporary sleeving in 3.14.6 (c) shall not modify tension in the lifeline	**
I) Stanchions shall be straight and vertical except that:-	**
i within the first 50 mm (2 in) from the deck, stanchions shall not be displaced horizontally from the point at which they emerge from the deck or stanchion base by more than 10 mm (3/8 in),and	**
ii stanchions may be angled to not more than 10 degrees from vertical at any point above 50 mm (2 in) from the deck.	**
Page 22	

	ISAF OFFSHORE SPECIAL REGULATIONS	
		Category
	m It is strongly recommended that designs also comply to ISO 15085	**
3.14.4	Special Requirements for Pulpits, Stanchions, Lifelines on Multihulls	Mu0,1,2,3,4
	The following shall be provided:-	
	 a) on a trimaran - a bow pulpit on the main hull, with lifelines around the main hull supported on stanchions. The lifelines may be interrupted where there are nets or crossbeam wings outboard of the main hull 	Mu0,1,2,3,4
	b) on a trimaran - where a net joins the base of a bow pulpit on the main hull, an additional lifeline from the top of the pulpit to the forward crossbeam at or outboard of the crossbeam mid-point.	Mu0,1,2,3,4
	c) on a trimaran - at a main or emergency steering position on an outrigger with or without a cockpit, lifelines protecting an arc of 3 meters diameter centred on the steering position. (When measuring between lifelines their taut, undeflected positions shall be taken for this purpose).	Mu0,1,2,3,4
	d) on a catamaran - lifelines from bow to stern on each hull and transverse lifelines to form an effectively continuous barrier around the working area for man-overboard prevention. The transverse lifelines shall be attached to bow and stern pulpits or superstructure. A webbing, strop or rope (minimum diameter 6mm) shall be rove zig-zag between the transverse lifelines and the net.	Mu0,1,2,3,4

ISAF OFFSHORE SPECIAL REGULATIONS					
0445 156					
	line Heignt, v lines	ertical Openings, Number of			
	BLE 7		**		
LOA	earliest of age/series date	age/series			
under 8.5 m(28 ft)	before January 1992	single lifeline at a height of no less than 450 mm (18 in) above the working deck. No vertical opening shall exceed 560 mm (22 in).	**		
under 8.5 m(28 ft)	January 1992 and after	as for under 8.5 m(28 ft) in table 7 above, except that when an intermediate lifeline is fitted no vertical opening shall exceed 380 mm (15 in).	**		
8.5 m (28 ft) and over	before January 1993	double lifeline with upper lifeline at a height of no less than 600 mm (24 in) above the working deck. No vertical opening shall exceed 560 mm (22 in)	**		
8.5 m (28 ft)and over	January 1993 and after	as 8.5 m (28 ft) and over in Table 7 above, except that no vertical opening shall exceed 380 mm (15 in).	**		
all	all	on yachts with intermediate lifelines the intermediate line shall be not less than 230 mm (9 in) above the working deck.	**		
		Diameters, Required Materials,			
-	cifications	ne of :	**		
,	a) Lifelines shall be of :- stranded stainless steel wire or				
	Stranded stainless steel wire ofHigh Modulus Polyethylene (HMPE)				
b) T b	**				
c) S u te	**				

	1571	1 011 51101	E 31 ECIAL KI	LGCL/THONS	Category
	d) When stainless wire is used, Grade 316 is recommended.				
	shall b	e spliced in a	eema®/Spectra® accordance with tommended proce	the	**
	secure not ex	e lifelines prov ceed 100 mm	nthetic rope may vided the gap it on (4 in). This lany It a minimum.	loses does	**
	lanyar syster	ds shall comp n which has a	chorage points, forise a lifeline en at all points at lea f the required life	closure ast the	**
		– Minimum D			**
	LOA	wire	HMPE rope (Single braid)	HMPE Core (Braid on braid)	
	er 8.5 m 28ft)	3mm (1/8 in)	4mm(5/32 in)	4mm(5/32 in)	
8.5m	n - 13 m	4mm (5/32 in)	5mm(3/16 in)	5mm(3/16 in)	
	er 13 m 43 ft)	5mm (3/16in)	5mm(3/16in)	5mm(3/16in)	
3.15	Multihul	Nets or Trai	mpolines		
3.15.1	The word "trampoli		changeable with	the word	Mu0,1,2,3,4
	A net sha	all be:-			Mu0.1.2.3.4 Mu0,1,2,3,4
	a) essentially horizontal				
 b) made from durable woven webbing, water permeable fabric, or mesh with openings not larger than 5.08cm (2 inches) in any dimension. Attachment points shall be planned to avoid chafe. The junction between a net and a yacht shall present no risk of foot trapping 					Mu0,1,2,3,4
c) solidly fixed at regular intervals on transverse and longitudinal support lines and shall be fine-stitched to a bolt rope					Mu0,1,2,3,4
Page - 26 -					

	15711 OTTSHORE STEEME REGELITIONS	Category
	 d) able to carry the full weight of the crew either in normal working conditions at sea or in case of capsize when the yacht is inverted. 	Mu0,1,2,3,4
	e) It is recommended that lines used to tie the nets should be individually tied and not continuously connected to more than four attachment points per connecting line	Mu0,1,2,3,4
3.15.2	Trimarans with Double Crossbeams	
	a) A trimaran with double crossbeams shall have nets on each side covering:-	Mu0,1,2,3,4
	b) the rectangles formed by the crossbeams, central hull and outriggers	Mu0,1,2,3,4
	 c) the triangles formed by the aft end of the central pulpit, the mid-point of each forward crossbeam, and the intersection of the crossbeam and the central hull 	Mu0,1,2,3,4
	d) the triangles formed by the aftermost part of the cockpit or steering position (whichever is furthest aft), the mid-point of each after crossbeam, and the intersection of the crossbeam and the central hull; except that:-	Mu0,1,2,3,4
	e) the requirement in OSR 3.15.2(d) shall not apply when cockpit coamings and/or lifelines are present which comply with the minimum height requirements in Table 7	Mu0,1,2,3,4
3.15.3	Trimarans with Single Crossbeams	
	a) A trimaran with a single crossbeam shall have nets between the central hull and each outrigger:-	Mu0,1,2,3,4
	b) on each side between two straight lines from the intersection of the crossbeam and the outrigger, respectively to the aft end of the pulpit on the central hull, and to the aftermost point of the cockpit or steering position on the central hull (whichever is furthest aft)	Mu0,1,2,3,4
3.16	Catamarans	
	On a catamaran the total net surface shall be limited:	
	a) laterally by the hulls; and	Mu0,1,2,3,4
	b) longitudinally by transverse stations through the	Mu0,1,2,3,4
	Page - 27 -	

			Category
	lying fore and	and the aftermost point of the boom aft. However, a catamaran with a (non-immersed) may satisfy the a trimaran	
3.17	Toe Rail or Foot	t - Stop	Mo0,1,2,3
3.17.1	A toe rail of minimum height 25 mm (1 in) shall be permanently installed around the foredeck from abreast the mast, except in way of fittings and not further inboard from the edge of the working deck than one third of the local half-beam.		Mo0,1,2,3
3.17.2	The following variations shall apply:- TABLE 10		Mo0,1,2,3 Mo0,1,2,3
LOA	Earliest of Age or Series Date	minimum requirements	
any	before January 1981	a toe rail minimum height of 20 mm (3/4 in) is acceptable.	
any	before January 1994	an additional lifeline of minimum height 25 mm (1 in) and maximum height 50 mm (2 in) is acceptable in lieu of a toe rail (but shall not count as an intermediate lifeline).	
any	January 1994 and after	the toe rail shall be fitted as close as practicable to the vertical axis of stanchion bases but not further inboard than 1/3 the local halfbeam.	
3.18	Toilet		-
3.18.1	A toilet, permane	ently installed	MoMu0,1,2
3.18.2 3.19	A toilet, permanently installed or fitted bucket Bunks		MoMu3,4
3.19.1	Bunks, permaner of the declared c	ntly installed, one for each member rew	MoMu0
3.19.2	Bunks, permaner	ntly installed	**
3.20	Cooking Faciliti	es	
3.20.1	A cooking stove, permanently installed or securely fastened with safe accessible fuel shutoff control and capable of being safely operated in a seaway.		MoMu0,1,2,3
3.21	Drinking Water	Tanks & Drinking Water	MoMu0,1,2,3
3.21.1	Drinking Water	Tanks	MoMu0,1,2,3
	a) A yacht shall h	nave a permanently installed delivery	MoMu0,1,2,3

	10711 OTTOTIONE OF ECTAL REGULATIONS	Category
	pump and water tank(s):	
	 i dividing the water supply into at least three compartments 	MoMu0
	ii dividing the water supply into at least two compartments	MoMu1
3.21.2	Drinking Water	
	a) Each yacht shall have the necessary equipment (which may include watermakers and tanks containing water) permanently installed to provide at least 3 litres of drinking water per person per day for at least the likely duration of the voyage	MoMu0
3.21.3	Emergency Drinking Water	MoMu0,1,2,3
	 a) At least 9 litres (2 UK gallons, 2.4 US gallons) of drinking water for emergency use shall be provided in a dedicated and sealed container or container(s) 	MoMu1,2,3
	 a) In the absence of a power driven watermaker, at least 1 litre per person per day in at least two separate containers shall be provided for the expected duration of the voyage 	MoMu0
	 c) When a power-driven watermaker is on board, at least 500ml per person per day in at least two separate containers shall be provided for the expected duration of the voyage 	MoMu0
	 d) Facilities shall be provided to collect rainwater for drinking purposes including when dismasted 	MoMu0
	e) All drinking water and any desalination units should be so arranged that drinking water is readily accessible when the yacht is inverted.	Mu0
3.22	Hand Holds	
	Adequate hand holds shall be fitted below deck so that crew members may move about safely at sea.	**
	A hand hold should be capable of withstanding without rupture a side force of 1500N - attention is drawn to ISO 15085.	
3.23	Bilge Pumps and Buckets	
3.23.1	No bilge pump may discharge into a cockpit unless that cockpit opens aft to the sea.	**
	Page - 29 -	

	ISAL OLISHORE SI ECIAL REGULATIONS	Category
3.23.2	Bilge pumps shall not be connected to cockpit drains. (OSR 3.09)	**
3.23.3	Bilge pumps and strum boxes shall be readily accessible for maintenance and for clearing out debris	**
3.23.4	Unless permanently installed, each bilge pump handle shall be provided with a lanyard or catch or similar device to prevent accidental loss	**
3.23.5	The following shall be provided:	
	a) two permanently installed manual bilge pumps, one operable from above, the other from below deck. Each pump shall be operable with all cockpit seats, hatches and companionways shut and shall have permanently installed discharge pipe(s) of sufficient capacity to accommodate simultaneously both pumps	Mo0,1,2
	b) one permanently installed manual bilge pump either above or below deck. The pump shall be operable with all cockpit seats, hatches and companionways shut and shall have a permanently installed discharge pipe.	Mu0,1,2
	 c) multihulls shall have provision to pump out all watertight compartments (except those filled with impermeable buoyancy). 	Mu0,1,2,3,4
	d) at least one permanently installed manual bilge pump operable with all cockpit seats, hatches and companionways shut	Mo3
	e) one manual bilge pump	Mo4
	f) two buckets of stout construction each with at least 9 litres (2 UK gallons, 2.4 US gallons) capacity. Each bucket to have a lanyard	**
3.24	Compass	
3.24.1	The following shall be provided:-	
	 a) a marine magnetic compass, independent of any power supply, permanently installed and correctly adjusted with deviation card, and 	**
	a) a magnetic compass independent of any power supply, capable of being used as a steering compass which may be hand-held	MoMu0,1,2,3
	Page - 30 -	

		TORE SI ECIAL REGULATIONS	Category
3.25	Halyards.		
	No mast shall hav capable of hoisting	**	
3.26	Bow Fairlead		
	A bow fairlead, closed or closable and a cleat or securing arrangement, suitable for towing shall be permanently installed.		Mo0
3.27	Navigation Light	s (see OSR 2.03.3)	
3.27.1	Navigation lights s not be masked by	**	
3.27.2	Navigation lights s level and should b immediately unde	**	
3.27.3	Navigation light in TABLE 11	tensity	
	LOA	Guide to required minimum power rating for an electric bulb in a navigation light	
	under 12 m (39.4 ft)	10 W	
	12 m (39.4 ft) and above	25 W	
3.27.4	same minimum sp above, with a sepa	pecifications as the navigation lights arable power source, and wiring or sentially separate from that used for	MoMu0,1,2,3
3.27.5	spare bulbs for navigation lights shall be carried, or for lights not dependent on bulbs, appropriate spares.		**
3.28	Engines, Genera	tors, Fuel	
3.28.1	Propulsion Engir	nes	**
	 a) Engines and associated systems shall be installed in accordance with their manufacturers' guidelines and shall be of a type, strength, capacity, and installation suitable for the size and intended use of the yacht 		**
	provided with a	pulsion engine when fitted shall: be permanently installed exhaust, el supply systems and fuel tank(s);	**
		Page - 31 -	

		Category
	be securely covered; and have adequate protection from the effects of heavy weather.	
	 c) A propulsion engine required by Special Regulations shall provide a minimum speed in knots of (1.8 x square root of LWL in metres) or (square root of LWL in feet) 	MoMu0,1,2,3
	 d) A propulsion engine shall be provided either as an inboard propulsive engine or as an outboard engine with associated tanks and fuel supply systems, all securely fastened. 	Mo3
	e) An inboard propulsion engine shall be provided for yachts	Mo0,1,2 Mu0
	f) Boats of less than 12.0 m hull length may be provided with an inboard propulsion engine, or an outboard engine together with permanently installed fuel supply systems and fuel tank(s) may be used as an alternative.	Mu1,2,3
3.28.2	Generator	
	A separate generator for electricity is optional. However, when a separate generator is carried it shall be permanently installed, securely covered, and shall have permanently installed exhaust, cooling and fuel supply systems and fuel tank(s), and have adequate protection from the effects of heavy weather.	**
3.28.3	Fuel Systems	
	 a) Each fuel tank provided with a shutoff valve. Except for permanently installed linings or liners, a flexible tank is not permitted as a fuel tank 	MoMu0,1,2,3
	b) The propulsion engine shall have a minimum amount of fuel which may be specified in the Notice of Race but if not, shall be sufficient to be able to meet charging requirements for the duration of the race and to motor at the above minimum speed for at least 8 hours	MoMu0,1,2,3
3.28.4	Battery Systems	
	 a) When an electric starter is the only method for starting the engine, the yacht shall have a separate battery, the primary purpose of which is to start the 	MoMu0,1,2,3
	Page - 32 -	

	15/11 Off SHORE SI ECIME REGULATIONS	Category
	engineb) All rechargeable batteries on board shall be of the sealed type from which liquid electrolyte cannot	MoMu0,1,2,3
1	escape. Other types of battery installed on board at 1/12 may continue in use for the remainder of their service lives.	
3.29	Communications Equipment, EPFS (Electronic Position-Fixing System), Radar, AIS	**
	Provision of GMDSS is unlikely to be mandatory for small craft during the term of the present Special Regulations.	MoMu0,1,2,3
3.29.1	The following shall be provided:	**
	 a) A marine radio transceiver (or if stated in the Notice of Race, an installed satcom terminal), and 	MoMu0,1,2,3
	i an emergency antenna when the regular antenna depends upon the mast.	MoMu0,1,2,3
	b) When the marine radio transceiver is VHF:	MoMu0,1,2,3
	i it shall have a rated output power of 25W	MoMu0,1,2,3
	ii it shall have a masthead antenna, and co-axial feeder cable with not more than 40% power loss	MoMu0,1,2,3
	iii the following types and lengths of co-axial feeder cable will meet the requirements of OSR 3.29.1 (b)(ii): (a) up to 15m (50ft) - type RG8X ("mini 8"); (b) 15-28m (50-90ft) - type RG8U; (c) 28-43m (90-140ft) - type 9913F (uses conventional connectors, available from US supplier Belden); (d) 43-70m) 140-230ft - type LMR600 (uses special connectors, available from US supplier Times Microwave).	MoMu0,1,2,2
	iv it should include channel 72 (an international ship-ship channel which, by common use, has become widely accepted as primary choice for ocean racing yachts anywhere in the world)	MoMu0,1,2,3
	 VHF transceivers installed after 31 December 2015 shall be DSC capable 	MoMu1,2,3
	vi DSC capable VHF transceivers shall be programmed with an assigned MMSI (unique to the boat), be connected to a GPS receiver and	MoMu1,2,3
	Page 22	

Category

	- Category
be capable of making distress alert calls as well as sending and receiving a DSC position report with another DSC equipped station	
vii Notwithstanding OSR 3.29.1 (b) a yacht in a Category Zero race shall have a marine VHF DSC radio in accordance with OSR 3.29.1 (b) (and (ii) covering all international and US marine channels and meeting the class D specification of the ITU.	•
c) At least two hand-held satellite telephones, watertight or with waterproof covers and internal batteries. When not in use each to be stowed in a grab bag (see OSR 4.21)	MoMu0
d) At least two hand-held marine VHF transceivers each with min 5w output power, watertight or with waterproof covers. When not in use to be stowed in a grab bag (see OSR 4.21)	MoMu0
e) A hand-held marine VHF transceiver, watertight or with a waterproof cover. When not in use to be stowed in a grab bag or emergency container (see OSR 4.21) The handheld receiver should have Digital Selective Calling (DSC) and be equipped with GPS.	MoMu1,2,3,4
f) Independent of a main radio transceiver, a radio receiver capable of receiving weather bulletins	**
g) It is strongly recommended that a hand-held watertight transceiver operating on one or more aviation frequencies including 121.5MHz should be provided. This will enable communications between the yacht and aircraft on SAR duties, not all of which have maritime VHF. When not in use to be stowed in a grab bag (see OSR 4.21.2)	
h) A D/F (direction-finding) radio receiver operating on 121.5MHz to take a bearing on a PLB or EPIRB, or an alternative device for man-overboard location when each crew member has an appropriate personal unit (see OSR 5.07);	
i) An EPFS (Electronic Position-Fixing System) (e.g. GPS)	MoMu0,1,2,3
Page - 34 -	

Category

		Oategol y
	j) A Standard-C satellite terminal (GMDSS) shall be permanently installed and permanently powered up for the duration of the race and for which the race committee shall have polling authority.	MoMu0
	k) An MF/HF marine SSB transceiver (GMDSS/DSC) with at least 125 watts transmitter power and frequency range from at least 1.6 to 29.9 MHz with permanently installed antenna and earth.	MoMu0
	I) An active radar set permanently installed either:	MoMu0
	i A pulse (magnetron) unit with not less than 4kW PEP and an antenna unit with a maximum dimension not less than 533mm; Or	
	ii A frequency modulated continuous wave (FMCW) Broadband Radar™ unit	
	The radar antenna unit shall remain essentially horizontal when the yacht is heeled and at least 7 meters above the water. Installations in place before January 2006 shall comply as closely as possible with OSR 3.29(L).	
	m A class A AIS	MoMu0
	n) An AIS Transponder	MoMu1,2
	o) An AIS Transponder is recommended	МоМи3
	p) An AIS antenna shall be mounted on top of the main mast.	MoMu0,1,2
3.29.2	Yachts are reminded that no reflector, active or passive, is a guarantee of detection or tracking by a vessel using radar.	**
	a) The attention of persons in charge is drawn to legislation in force or imminent affecting the territorial seas of some countries in which the carriage of an AIS set is or will be mandatory for certain vessels including relatively small craft.	**

Category

SECTION 4 - PORTABLE EQUIPMENT & SUPPLIES for the yacht

(for water & fuel see OSR 3.21 and OSR 3.28)

4.01	Sail Letters & Numbers	
4.01.1	Yachts which are not in an ISAF International Class or Recognized Class shall comply with RRS 77 and Appendix G as closely as possible, except that sail numbers allotted by a State authority are acceptable. Sail numbers and letters of the size carried on the mainsail must be displayed by alternative means	**
	when none of the numbered sails is set.	
4.02	Hull marking (colour blaze)	Mo0,1 Mu0,1,2,3,4
4.02.1	To assist in SAR location:-	
	 a) Each yacht shall show at least 4 m² of fluorescent pink or orange or yellow colour as far as possible in a single area on the coachroof and/or deck where it can best be seen 	MoMu0
	 b) Each yacht is recommended to show at least 1 m^2 of fluorescent pink or orange or yellow colour as far as possible in a single area on the coachroof and/or deck where it can best be seen 	MoMu1
4.02.2	Multihulls shall show on the underside, where they can be seen when inverted, an solid area of highly-visible colour (e.g. Day-Glo pink, orange, or yellow) of at least 1m^2	Mu0,1,2,3,4
4.02.3	Each yacht is recommended to show on each underwater appendage an area of highly-visible colour	MoMu0,1
4.03	Soft Wood Plugs	
	Soft wood plugs, tapered and of the appropriate size, shall be attached or stowed adjacent to the appropriate fitting for every through-hull opening.	**
4.04	Jackstays, Clipping Points and Static Safety Lines	
4.04.1	Jackstays shall be provided-	MoMu0,1,2,3
	 a) attached to through-bolted or welded deck plates or other suitable and strong anchorage fitted on 	MoMu0,1,2,3
	Page - 36 -	

	1971 OFF SHORE STEEME RECEEPTIONS	Category
	deck, port and starboard of the yacht's centre line to provide secure attachments for safety harness:-	
	b) comprising stainless steel 1 x 19 wire of minimum diameter 5 mm (3/16 in), high modulus polyethylene (such as Dyneema/Spectra) rope or webbing of equivalent strength;	MoMu0,1,2,3
	 c) which, when made from stainless steel wire shall be uncoated and used without any sleeving; 	MoMu0,1,2,3
	d) 20kN (2,040 kgf or 4,500 lbf) min breaking strain webbing is recommended;	MoMu0,1,2,3
	e) at least two of which should be fitted on the underside of a multihull in case of inversion	Mu0,1,2,3
4.04.2	Clipping Points:- shall be provided-	
	 a) attached to through-bolted or welded deck plates or other suitable and strong anchorage points adjacent to stations such as the helm, sheet winches and masts, where crew members work for long periods:- 	MoMu0,1,2,3
	b) which, together with jackstays and static safety lines shall enable a crew member-	MoMu0,1,2,3
	 i to clip on before coming on deck and unclip after going below; 	MoMu0,1,2,3
	ii whilst continuously clipped on, to move readily between the working areas on deck and the cockpit(s) with the minimum of clipping and unclipping operations.	MoMu0,1,2,3
	 c) The provision of clipping points shall enable two- thirds of the crew to be simultaneously clipped on without depending on jackstays 	MoMu0,1,2,3
	d) In a trimaran with a rudder on the outrigger, adequate clipping points shall be provided that are not part of the deck gear or the steering mechanism, in order that the steering mechanism can be reached by a crew member whilst clipped on.	Mu0,1,2,3
	e) Warning - U-bolts as clipping points - see OSR 5.02.1(a)	MoMu0,1,2,3

			Category
4.05	Fire Ex	tinguishers	
	Shall be	provided as follows:	
4.05.1		nguishers, at least two, readily accessible in and different parts of the yacht	**
4.05.2		inguishers, at least two, of minimum 2kgs dry powder or equivalent	MoMu0,1,2,3
4.05.3	each of one exti	nguishers, at least three of minimum 2 kgs dry powder or equivalent including at least nguisher or system suitable for dealing with machinery space	MoMu0
4.05.4	A fire bl	anket adjacent to every cooking device with flame	**
4.06	Anchor	(s)	
4.06.1		nor or anchors shall be carried according to e below:	**
	TABLE	12	**
L	OA	Detail	Race Category
any		The specification of anchor, chain and rope shall be in accordance with relevant class rules or the rules of a recognised Classification Society (eg Lloyd's, DNV, etc.)	MoMu0
8.5 m (28 ft) and over		2 anchors together with a suitable combination of chain and rope, all ready for immediate use	MoMu1,2,3
under 8.5 m (28 ft)		1 anchor together with a suitable combination of chain and rope, all ready for immediate use	MoMu1,2,3
а	ny	1 anchor, readily accessible	MoMu4
4.07	Flashli	ght(s) and Searchlight(s)	
4.07.1	The follo	owing shall be provided:-	
	for se	tertight, high-powered searchlight, suitable earching for a person overboard at night and ollision avoidance with spare batteries and s, and	**
	b) a wa bulb	tertight flashlight with spare batteries and	**
	,	u3,4 the watertight flashlight in OSR 4.07.1 nall be stowed in the grab bag or emergency ainer	Mu3,4
		Page - 38 -	

		Category
	 d) a watertight high-intensity heavy duty handlamp powered by the ships' batteries, instantly available for use on deck and in the cockpit, with spare bulbs 	MoMu0
4.08	First Aid Manual and First Aid Kit	**
4.08.1	A suitable First Aid Manual shall be provided	**
	In the absence of a National Authority's requirement, the latest edition of one of the following is recommended:-	**
	a) International Medical Guide for Ships, World Health Organisation, Geneva	MoMu0,1
	b) First Aid at Sea, by Douglas Justins and Colin Berry, published by Adlard Coles Nautical,London	MoMu2,3,4
	c) Le Guide de la medecine a distance, by Docteur J Y Chauve, published by Distance Assistance BP33 F-La Baule, cedex, France.	**
	d) 'PAN-PAN medico a bordo' in Italian edited by Umberto Verna. www.panpan.it	MoMu2,3,4
	e) Skipper's Medical Emergency Handbook by Dr Spike Briggs and Dr Campbell Mackenzie www.msos.org.uk	**
4.08.2	A First Aid Kit shall be provided	**
4.08.3	The contents and storage of the First Aid Kit should reflect the guidelines of the Manual carried, the likely conditions and duration of the passage, and the number of people aboard the yacht.	**
4.09	Foghorn	
	A foghorn shall be provided	**
4.10	Radar Reflector	
4.10.1	An octahedral passive radar reflector shall be carried with circular sector plates of minimum diameter 30 cm (12") or a reflector with a documented minimum	**
	Radar Cross Section (RCS) area of 2 m2 A Radar Target Enhancer (RTE) shall be carried which complies with ISO 8729-2:2009 or equivalent.	MoMu0
4.11	Navigation Equipment	
4.11.1	Charts Navigational charts (not solely electronic), light list	**
	Page - 39 -	

		Category
	and chart plotting equipment shall be provided	
4.11.2	Reserve Navigation System	
	Navigators are recommended to carry a sextant with suitable tables and a timepiece or an adequate reserve navigation system so that total reliance is not placed on dead-reckoning and a single form of EPFS (Electronic Position-Fixing System) (see Volpe Report at www.navcen.uscg.gov/archive/2001/Oct/FinalReport-	MoMu0,1
4.40	v4.6.pdf)	
4.12	Safety Equipment Location Chart	
	A safety equipment location chart in durable waterproof material shall be displayed in the main accommodation where it can best be seen, clearly marked with the location of principal items of safety equipment.	**
4.13	Echo Sounder or Lead Line	
4.13.1	An echo sounder or lead line shall be provided	MoMu1,2,3,4
4.13.2	Two independent echo sounders shall be provided	MoMu0
4.14	Speedometer or Distance Measuring Instrument (log)	
4.15	A speedometer or distance measuring instrument (log) shall be provided Emergency Steering	MoMu0,1,2,3
4.15.1	Emergency steering shall be provided as follows:	
	a) except when the principal method of steering is by means of an unbreakable metal tiller, an emergency tiller capable of being fitted to the rudder stock;	MoMu0,1,2,3
	b) crews must be aware of alternative methods of steering the yacht in any sea condition in the event of rudder loss. At least one method must have been proven to work on board the yacht. An inspector may require that this method be demonstrated.	MoMu0,1,2,3
4.16	Tools and Spare Parts	
	Tools and spare parts, including effective means to quickly disconnect or sever the standing rigging from the hull shall be provided.	**
	Page 40	

		Category
4.17	Yacht's name	
	Yacht's name shall be on miscellaneous buoyant equipment, such as lifejackets, cushions, lifebuoys, lifeslings, grab bags etc.	**
4.18	Marine grade retro-reflective material	
4.19	Marine grade retro-reflective material shall be fitted to lifebuoys, lifeslings, liferafts and lifejackets. See OSRs 5.04, 5.08. EPIRBs	**
4.19.1	A 406 MHz EPIRB shall be provided	MoMu1,2
	a) At least two 406 MHz EPIRBs shall be provided	MoMu0
	b) It is recommended that a 406 MHz EPIRB should include an internal GPS, and also a 121.5MHz transmitter for local homing.	<i>MoMu0,1,2</i>
	c) Every EPIRB shall be registered with the appropriate authority associated with the country code in the hexadecimal identification (15 Hex ID) of the beacon. A beacon can be registered online with the Cospas-Sarsat IBRD if the country does not provide a registration facility and the country has allowed direct registration in the IBRD	MoMu0,1,2
	 d) Every ship's 406 MHz EPIRB shall be water and manually activated. 	MoMu0,1,2
	e) A list of registration numbers of 406 EPIRBs should be notified to event organizers and kept available for immediate use.	MoMu0,1,2
	f) Consideration should be given to the provision of a locator device (e.g. an "Argos" beacon) operating on non - SAR frequencies, to aid salvage if a yacht is abandoned.	MoMu0,1,2
	g) See OSR 3.29.1(e) for on-board D/F and OSR 5.07.1(b) for personal EPIRBs (PLBs)	MoMu0
4.20	Liferafts	MoMu0,1,2
4.20.1	Liferaft Construction and Packed Equipment	
	 a) A sufficient number of liferafts shall be provided so that in the event of any one liferaft being lost or rendered unserviceable, sufficient aggregate capacity remains for all persons on board 	MoMu0
	Page 41	

		Category
	b) Liferafts shall comply with SOLAS LSA code 1997 Chapter IV or later version except that they are acceptable with a capacity of 4 persons and may be packed in a valise. A SOLAS liferaft shall contain at least a SOLAS "A" pack.	MoMu0
4.20.2	Liferaft(s) shall be provided capable of carrying the whole crew when each liferaft shall comply with either:-	MoMu1,2
	a) OSR 4.20.1 (b) (SOLAS), or	MoMu1,2
	b) for liferafts manufactured prior to January 2003, OSR Appendix A part I (ORC), or	MoMu1,2
	 c) OSR Appendix A part II (ISAF) when, unless otherwise specified by a race organizer, the floor shall include thermal insulation, or 	MoMu1,2
	d) ISO 9650 Part I Type I Group A (ISO) when each liferaft shall contain at least a Pack 2 (<24h) and-	MoMu1,2
	i shall have a semi-rigid boarding ramp, and	MoMu1,2
	ii shall be so arranged that any high-pressure hose shall not impede the boarding process, and	MoMu1,2
	iii shall have a topping-up means provided for any inflatable boarding ramp, and	MoMu1,2
	iv when the liferaft is designed with a single ballast pocket this shall be accepted provided the liferaft otherwise complies with ISO 9650 and meets a suitable test of ballast pocket strength devised by the manufacturer and	MoMu1,2
	v compliance with OSR 4.20.2 (d) i-iv shall be indicated on the liferaft certificate.	MoMu1,2
4.20.3	Liferaft Packing and Stowage A Liferaft shall be either:-	MoMu0,1,2 MoMu0,1,2
	 a) packed in a transportable rigid container or canister and stowed on the working deck or in the cockpit, or:- 	MoMu0,1,2
	b) packed in a transportable rigid container or canister or in a valise and stowed in a purpose-built rigid compartment containing liferaft(s) only and opening into or adjacent to the cockpit or	MoMu0,1,2

		Category
	working deck, or through a transom, provided that:-	
	i each compartment is watertight or self-draining (self-draining compartments will be counted as part of the cockpit volume except when entirely above working deck level or when draining independently overboard from a transom stowage - see OSR 3.09) and-	MoMu0,1,2
	ii the cover of each compartment is capable of being easily opened under water pressure, and-	MoMu0,1,2
	iii the compartment is designed and built to allow a liferaft to be removed and launched quickly and easily, or-	MoMu0,1,2
	iv in a yacht with age or series date before June 2001, a liferaft may be packed in a valise not exceeding 40kg securely stowed below deck adjacent to a companionway.	MoMu1,2
	v Liferaft stowage on a multihull and a monohull with moveable ballast shall be such that each liferaft may be readily removed and launched whether or not the yacht is inverted.	MoMu0,1,2
	 c) The end of each liferaft painter should be permanently made fast to a strong point on board the yacht. 	MoMu0,1,2
4.20.4	Liferaft Launching	MoMu0,1,2
	 a) Each raft shall be capable of being got to the lifelines or launched within 15 seconds. 	MoMu0,1,2
	b) Each liferaft of more than 40kg weight should be stowed in such a way that the liferaft can be dragged or slid into the sea without significant lifting	MoMu0,1,2
4.20.5	Liferaft Servicing and Inspection IMPORTANT NOTICE Recent evidence has shown that packaged liferafts are vulnerable to serious damage when dropped (e.g. from a boat onto a marina pontoon) or when subjected to the weight of a crew member or heavy object (e.g. an anchor). Damage can be caused internally by the weight of Page - 43 -	MoMu0,1,2 MoMu0,1,2

	Category
the heavy steel CO2 bottle abrading or splitting neighbouring layers of buoyancy tube material. ISAF has instituted an investigation into this effect and as an interim measure requires that every valise-packed liferaft shall have an annual certificate of servicing. A liferaft should be taken for servicing if there is any sign of damage or deterioration (including on the underside of the pack). Persons in charge should insist on great care in handling liferafts and apply the rules NO STEP and DO NOT DROP UNLESS LAUNCHING INTO THE SEA.	
 a) Certificates or copies, of servicing and/or inspection shall be kept on board the yacht. Every SOLAS liferaft and every valise-packed liferaft shall have a valid annual certificate of new or serviced status from the manufacturer or his approved service station 	MoMu0,1,2
b) A liferaft built to OSR Appendix A part I ("ORC") packed in a rigid container or canister shall either be serviced annually or may, when the manufacturer so specifies, be inspected annually (not necessarily unpacked) provided the yacht has on board written confirmation from the manufacturer's approved service station stating that the inspection was satisfactory.	MoMu0,1,2
c) A liferaft built to OSR Appendix A part II ("ISAF") packed in a rigid container or canister shall either be serviced annually or may, when the manufacturer so specifies, have its first service no longer than 3 years after commissioning and its second service no longer than 2 years after the first. Subsequent services shall be at intervals of not more than 12 months.	MoMu1,2
d) A liferaft built to ISO 9650 Part 1 Type Group A, packed in a rigid container or canister shall be serviced in accordance with the manufacturer's instructions but NOT less frequently than every three years	MoMu1,2
e) A liferaft built to ISO 9650 Part 1 Type Group A packed in a valise shall be inspected annually by an approved manufacturer's agent and serviced in	MoMu1,2
Da 4 4	

	ISAF OFFSHURE SPECIAL REGULATIONS	Category
	accordance with the manufacturer's instructions but NOT less frequently than every three years	
	 f) Liferaft servicing certificates shall state the specification that the liferaft was built to. See OSR 4.20.2 	MoMu1,2
4.21	Grab Bags	
4.21.1	Grab Bag or Emergency Container for Multihulls Without Liferafts	Mu3,4
	a) A multihull without a liferaft shall have, readily accessible whether or not the yacht is inverted, either a watertight compartment or a grab bag with the following minimum contents. A grab bag shall have inherent flotation, at least 0.1 m^2 area of fluorescent orange colour on the outside, shall be marked with the name of the yacht, and shall have a lanyard and clip.	Mu3,4
	b) Note: it is not intended to duplicate in a grab bag etc. items required by other OSRs to be on board the yacht - this regulation covers only the stowage of those items	Mu3,4
	c) a watertight hand-held marine VHF transceiver plus a spare set of batteries	Mu3,4
	d) a watertight flashlight with spare batteries and bulb	Mu3,4
	e) 2 red parachute and 3 red hand flares	Mu3,4
	f) a watertight strobe light with spare batteries	Mu3,4
	g) a knife	Mu3,4
4.21.2	Grab Bags to Accompany Liferafts	
	a) A yacht is recommended to have for each liferaft, a grab bag with the following minimum contents. A grab bag should have inherent flotation, at least 0.1 m^2 area of fluorescent orange colour on the outside, should be marked with the name of the yacht, and should have a lanyard and clip.	MoMu0,1,2
	b) Note: it is not intended to duplicate in a grab bag items required by other OSRs to be on board the yacht - these recommendations cover only the stowage of those items	MoMu0,1,2
	Page - 45 -	

		Category
4.21.3	Grab Bag Recommended Contents	
	 a) 2 red parachute and 2 red hand flares and cyalume-type chemical light sticks (red flares compliant with SOLAS) 	MoMu1,2
	b) watertight hand-held EPFS (Electronic Position- Fixing System) (eg GPS) in at least one of the grab bags carried by a yacht	MoMu1,2
	c) SART (Search and Rescue Transponder) in at least one of the grab bags carried by a yacht	MoMu1,2
	d) a combined 406MHz/121.5MHz EPIRB registered to the boat (see OSR 4.19.1) in at least one of the grab bags	MoMu1,2
	e) water in re-sealable containers or a hand- operated desalinator plus containers for water	MoMu1,2
	f) a watertight hand-held marine VHF transceiver plus a spare set of batteries	<i>MoMu0,1,2</i>
	g) a watertight flashlight with spare batteries and bulb	<i>MoMu0,1,2</i>
	h) dry suits or thermal protective aids or survival bags	MoMu0,1,2
	i) second sea anchor for the liferaft (not required if the liferaft has already a spare sea anchor in its pack) (recommended standard ISO 17339) with swivel and >30m line diameter >9.5 mm	MoMu0,1,2
	j) two safety tin openers (if appropriate)	MoMu0,1,2
	k) first-aid kit including at least 2 tubes of sunscreen. All dressings should be capable of being effectively used in wet conditions. The first-aid kit should be clearly marked and re-sealable.	MoMu0,1,2
	l) signalling mirror	<i>MoMu0,1,2</i>
	m high-energy food (min 10 000kJ per person recommended for Cat Zero)	MoMu0,1,2
	n) nylon string, polythene bags, seasickness tablets (min 6 per person recommended)	MoMu0,1,2
	o) watertight hand-held aviation VHF transceiver (if	<i>MoMu0,1,2</i>

		Category
	race area warrants)	
	p) water in re-sealable containers and a hand- operated desalinator	MoMu0
	 q) hand-held satellite telephone with waterproof cover and internal batteries 	MoMu0
	r) strobe light	MoMu0
	s) medical supplies including any for pre-existing medical conditions of any crew member	MoMu0
	t) spare unbreakable spectacles for any crew members needing them	MoMu0
	u) wet notebook with captive pencil	MoMu0
	v) powerful whistle (operated by mouth)	MoMu0
	w 6 red SOLAS compliant parachute flares, 3 white parachute flares, 2 orange SOLAS compliant smoke flares, cyalume-type light sticks	MoMu0
	x) a watertight, high-powered torch (flashlight) with spare batteries and bulbs	MoMu0
	y) watertight hand-held EPFS (Electronic Position- Fixing System) (e.g. GPS)	MoMu0
	z) SART (Search and Rescue Transponder)	MoMu0
4.21.4	Swimmer of the Watch Bag	MoMu0
	 a) It is recommended to keep a bag, stored ready for immediate use within reach of the main companionway hatch, to facilitate the recovery of a man overboard by a swimmer of the watch and containing- 	MoMu0
	b) 50 metres of buoyant 8mm rope	MoMu0
	c) a pair of swim fins	MoMu0
	d) a semi-automatic life jacket	MoMu0
	e) suitable clothing to effect a man overboard recovery in cold water	MoMu0
4.22	Lifebuoys	
4.22.1	The following shall be provided within reach of the helmsman and ready for instant use:	**
	a) a lifebuoy with a self-igniting light and a drogue	**
	Page - 47 -	

	15/11 011511	ORE OF ECTION	REGULATIONS	Category
	b) In addition to a) of the helmsmar equipped with:			MoMu0,1,2
	i a whistle, a d	rogue, a self-ign	iting light and	MoMu0,1,2
	permanently fully automati hand) in less attached to the floating line a	cally extended (than 20 second ne lifebuoy with 3 nd is to be of a l	capable of being not extendable by s. It shall be 3 m (10 ft) of	MoMu0,1,2
	iii Each lifebuoy fluoresceine d		ed with a sachet of	MoMu0
4.22.2	When at least two learnied, at least one permanent (e.g. for	e of them shall c	<u> </u>	MoMu0,1,2
4.22.3		ouoy and any au extended by cor serviced at inte	npressed gas) rvals in	**
4.22.4	Each lifebuoy or life grade retro-reflective	•		**
4.22.5	It is recommended a safety colour in the			**
4.23	Pyrotechnic and I	ight Signals		
4.23.1	Pyrotechnic signals shall be provided conforming to SOLAS LSA Code Chapter III Visual Signals and not older than the stamped expiry date (if any) or if no expiry date stamped, not older than 4 years.			**
	red parachute flares LSA III 3.1	red hand flares LSA III 3.2	orange smoke LSA III 3.3	race category
	6	4	2	MoMu0,1
	4	4	2	MoMu2,3
		4	2	Mo4
	2	4	2	Mu4
4.24	TABLE 13 Heaving Line			**
7.27	a) a heaving line sl	hall be provided	15 m - 25 m /50 ft	**
	a, a neaving line si	Page - 48 -	10 III - 20 III (30 II	

	10/11 Off biford of Leff L REGUL/11/01/0	Category
	- 75 ft) length readily accessible to cockpit.	
1	b) the "throwing sock" type is recommended - see Appendix D	**
	c) A lifesling shall be provided	MoMu0,1,2,3
4.25	Cockpit Knife	
4.00	A strong, sharp knife, sheathed and securely restrained shall be provided readily accessible from the deck or a cockpit.	**
4.26	Storm & Heavy Weather Sails	
4.26.1	a) it is strongly recommended that persons in charge consult their designer and sailmaker to decide the most effective size for storm and heavy weather sails. The purpose of these sails is to provide safe propulsion for the yacht in severe weather -they are not intended as part of the racing inventory. The areas below are maxima. Smaller areas are likely to suit some yachts according to their stability and other characteristics.	**
4.26.2	High Visibility	
	a) Every storm jib shall either be of highly-visible coloured material (e.g. dayglo pink, orange or yellow) or have a highly-visible coloured patch at least 50% of the area of the sail (up to a maximum diameter of 3m) added on each side; and also that a rotating wing mast should have a highly-visible coloured patch on each side. A storm sail purchased after January 2014 shall have the material of the body of the sail a highly-visible colour.	**
	b) it is strongly recommended that the storm trysail should either be made of or have a patch of highly visible colour.	**
4.26.3	Materials	
	 a) aromatic polyamides, carbon and similar fibres shall not be used in a trysail or storm jib but spectra/dyneema and similar materials are permitted 	**
	Page - 49 -	

	ISAL OLISHORE SI ECIAL REGULATIONS	0-1
		Category **
	b) it is strongly recommended that a heavy-weather jib does not contain aromatic polyamides, carbon and similar fibres other than spectra/dyneema.	
4.26.4	The following shall be provided:-	
	 a) sheeting positions on deck for each storm and heavy-weather sail; 	**
	 b) for each storm or heavy-weather jib, a means to attach the luff to the stay, independent of any luff- groove device. A heavy weather jib shall have the means of attachment readily available. A storm jib shall have the means of attachment permanently attached; 	**
	Storm and heavy weather jib areas shall be calculated as: (0.255 x luff length x (luff perpendicular + 2 x half width))* To apply to sails made in January 2012 and after.	
	c) a storm trysail which shall be caable of being sheeted independently of the boom with trysail area not greater than 17.5% mainsail hoist (P) x mainsail foot length (E). The storm trysail area shall be measured as (0.5 x leech length x shortest distance between tack point and leech). The storm trysail shall have neither headboard nor battens, however a storm trysail is not required in a yacht with a rotating wing mast which can adequately substitute for a trysail. The method of calculating area applies to sails made in January 2012 and after.	MoMu0,1,2
	d) if a storm trysail is required by either OSR 4.26.4 (c) or OSR 4.26.4 (g) the yacht's sail number and letter(s) shall be placed on both sides of the trysail (or on a rotating wing mast as substitute for a trysail) in as large a size as practicable;	**
	 e) a storm jib of area not greater than 5% height of the foretriangle squared, with luff maximum length 65% height of the foretriangle; 	MoMu0,1,2
	 f) a heavy-weather jib (or heavy-weather sail in a yacht with no forestay) of area not greater than 13.5% height of the foretriangle squared; 	**
	Dawa 50	

g) either a storm trysail as defined in OSR 4.26.4(c), or mainsail reefing to reduce the luff by at least 40%.

Category MoMu3

h) in the case of a yacht with an in-mast furling mainsail, the storm trysail must be capable of being set while the mainsail is furled. MoMu0,1,2

i) A trysail track should allow for the trysail to be hoisted quickly when the mainsail is lowered whether or not the mainsail is stowed on the main boom

MoMu0,1,2

It is strongly recommended that a boat has either a dedicated trysail track permanently installed with the entry point accessible to a person standing on the main deck or coachroof, or a permanently installed stay on which to hank the trysail.

MoMu0,1,2

k) It is strongly recommended that an inner forestay is provided either permanently installed or readily set up, on which to set the storm jib.

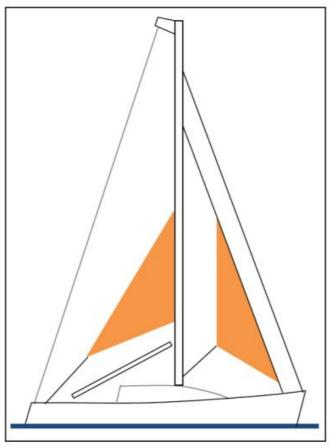


Figure 3

		Category
4.27	Drogue, Sea Anchor	MoMu0,1
4.27.1	A drogue for deployment over the stern, or alternatively a sea anchor or parachute anchor for deployment over the bow, complete with all gear needed to rig and deploy the sea anchor or drogue, is strongly recommended to withstand long periods in rough conditions (see Appendix F).	MoMu1
4.27.2	A drogue for deployment over the stern, or alternatively a sea anchor or parachute anchor for deployment at the bow, shall be provided complete with all gear needed to rig and deploy the sea anchor or drogue to withstand long periods in rough conditions (see OSR Appendix F)	MoMu0
4.28	Man Overboard Alarm	MoMu0
4.28.1	Each yacht shall be equipped with a man overboard alarm including an emergency button immediately accessible to a helmsman which will sound an audible alarm in the accommodation and simultaneously send an appropriate signal to the ship's navigational software	MoMu0
4.28.2	A yacht shall be equipped with an EPFS (e.g. GPS) capable of recording a man overboard position within 10 seconds and monitoring that position.	MoMu1,2
4.29	Deck Bags	Mo0
4.29.1	OSR 4.29 shall apply only when RRS 51 moveable ballast is changed in the Notice of Race, Sailing Instructions or Class Rules to permit deck bags	Mo0
	 a) A deck bag or bags may be provided for the stowage of sails on deck 	Mo0
	b) A deck bag shall be:-	
	 i so constructed to ensure rapid draining of water 	Mo0
	li securely fastened in such a way that the integrity of deck fittings e.g. stanchions and lifelines, is not compromised	Mo0
	Page - 52 -	

Category

SECTION 5 - PERSONAL EQUIPMENT

5.01 Lifejacket	
5.01.1 Each crew member shall have a lifejacket as follows:-	**
a) i In accordance with ISO 12402 – 3 (Level 150) or equivalent, including EN 396 or UL 1180	**
ii Lifejackets manufactured after 1 January 2012 shall be in accordance with ISO 12402–3 (Level 150) and shall be fitted with:-	**
 an emergency light in accordance with either ISO 12402-8 or SOLAS LSA code 2.2.3. 	
 a sprayhood in accordance with ISO 12402-8. 	
 a full deck safety harness in accordance with ISO 12401 (ISO 1095) including a crotch or thigh strap (holding down device) as specified in ISO 12401 (ISO 1095). 	
 If of an inflatable type either 	
(a) automatic, manual and oral inflation or	
(b) manual and oral inflation	
Notes: ISO 12402 requires Level 150 lifejackets to be fitted with a mandatory whistle and retroreflective material. Also, when fitted with a safety harness, ISO 12402 requires that this shall be the full safety harness in accordance with ISO 12401. Any equivalent lifejacket shall have equal requirements.	
Persons of larger than average build are generally more buoyant than those of average build and so do not require a lifejacket with greater levels of flotation. Wearing a Level 275 lifejacket may hamper entry into liferafts.	
b) fitted with either a crotch strap(s) / thigh straps or a full safety harness in accordance with ISO 12401,	**
Note: The function of lifejacket crotch/thigh straps is to hold the buoyancy element down. A crew member before a race should adjust a lifejacket to fit then retain that lifejacket for the duration of the race. Correct adjustment is fundamental to the lifejacket functioning correctly.	
Page - 53 -	

	ISAF OFFSHORE SI ECIAL REGULATIONS	Category
	c) fitted with a lifejacket light in accordance with SOLAS LSA code 2.2.3 (white, >0.75 candelas, >8 hours),	**
	d) if inflatable have a compressed gas inflation system,	**
	e) if inflatable, regularly checked for gas retention,	**
	f) compatible with the wearer's safety harness,	**
	g) clearly marked with the yacht's or wearer's name,	**
	h) fitted with a splashguard / sprayhood in accordance with ISO 12402 – 8,	MoMu0
	 Fitted with a PLB unit (as with other types of EPIRB, should be properly registered with the appropriate authority) 	MoMu0
	j) It is strongly recommended that a lifejacket has a splashguard / sprayhood See ISO 12402 – 8,	MoMu1,2,3,4
	For every gas inflatable lifejacket a spare cylinder and if appropriate a spare activation head shall be carried.	MoMu0
6 1 9	Each yacht shall carry a spare lifejacket or lifejacket(s) as required in OSR 5.01.1 sufficient for at least 10% of the total number of persons on board (minimum one spare lifejacket). At least one of the required spare lifejacket(s) shall be a semi - automatic for use in man overboard recovery.	MoMu0
I	The person in charge shall personally check each lifejacket at least once annually.	**
	Safety Harness and Safety Lines (Tethers)	MoMu0,1,2,3
 	Each crew member shall have a harness and safety line that complies with ISO 12401 or equivalent with a safety line not more than 2m in length.	MoMu0,1,2,3
	Harnesses and safety lines manufactured prior to Jan 2010 shall comply with either ISO 12401 or EN 1095.	
	Harnesses and safety lines manufactured prior to Jan 2001 are not permitted.	
	a) Warning it is possible for a plain snaphook to disengage from a U bolt if the hook is rotated under load at right-angles to the axis of the U-bolt. For this reason the use of snaphooks with positive locking devices is strongly	MoMu0,1,2,3
	Page - 54 -	

10/11 Of 1 SHORE SI ECIME REGULATIONS	Category
recommended.	
5.02.2 At least 30% of the crew shall each, in addition to the above be provided with either:-	
a) a safety line not more than 1m long, or	MoMu0,1,2,3
b) a mid-point snaphook on a 2m safety line	MoMu0,1,2,3
 c) Each yacht shall carry spare harness and safety line units as required in OSR 5.02.1 above sufficient for at least 10% of the total number of persons on board (minimum one unit). 	Mo0
5.02.3 A safety line purchased in January 2001 or later shall have a coloured flag embedded in the stitching, to indicate an overload. A line which has been overloaded shall be replaced as a matter of urgency.	MoMu0,1,2,3
5.02.4 A crew member's lifejacket and harness shall be compatible	MoMu0,1,2,3
5.02.5 It is strongly recommended that:-	MoMu0, 1, 2, 3
 a) static safety lines should be securely fastened at work stations; 	MoMu0,1,2,3
b) A harness should be fitted with a crotch strap or thigh straps.	MoMu0,1,2,3
 c) to draw attention to wear and damage, stitching on harness and safety lines should be of a colour contrasting strongly with the surrounding material; 	MoMu0,1,2,3
d) snaphooks should be of a type which will not self- release from a U-bolt (see OSR 5.02.1(a)) and which can be easily released under load (crew members are reminded that a personal knife may free them from a safety line in emergency);	MoMu0,1,2,3
 e) a crew member before a race should adjust a harness to fit then retain that harness for the duration of the race. 	MoMu0,1,2,3
5.02.6 Warning - a safety line and safety harness are not designed to tow a person in the water and it is important that the shortest safety line length possible be used with a harness to minimise or eliminate the risk of a person's torso becoming immersed in water outside the boat, especially when working on the foredeck. 1m safety lines or the midpoint snaphook on	**

		Category
	a 2m line should be used for this purpose. The diligent use of a properly adjusted safety harness and the shortest safety line practicable is regarded as by far the most effective way of preventing man overboard incidents.	
5.03	Personal Location Lights	MoMu0
a) 5.04	two packs of miniflares or two personal location lights (either SOLAS or strobe) shall be provided for each crew member: one should be attached to, or carried on, the person when on deck at night. Foul Weather Suits	MoMu0
5.04		N 4 - N 4 - O
	 a) a foul weather suit with hood shall be supplied to each crew member 	MoMu0
	b) it is recommended that a foul weather suit should be fitted with marine-grade retro-reflective material, and should have high-visibility colours on its upper parts and sleeve cuffs. See OSR 4.18	**
5.05	Knife	MoMu0
	A knife, one shall be supplied to each crew member to be worn on the person at all times	MoMu0
5.06	Watertight flashlight	MoMu0
	A buoyant watertight flashlight, one shall be supplied to each crew member.	MoMu0
5.07	Survival Equipment	MoMu0
5.07.	One set of Survival Equipment shall be supplied to each crew member to include:-	MoMu0
	 a) an immersion suit (attention is drawn to EN ISO 15027-1 constant wear suits, and EN ISO 15027- 2 abandonment suits and the LSA Code Chapter II, 2,3); 	MoMu0
	b) a PLB (Personal Locator Beacon) equipped with 406MHz and 121.5Mhz	MoMu0
	c) a personal unit in addition to the PLB in OSR 4.07.1(b) if the location device carried by the yacht in accordance with OSR 3.29.1(h) requires it;	MoMu0
	d) Attention is drawn to the value of keeping on the person a combined 406MHz/121.5MHz PLB when on deck: this may aid location in a man overboard	MoMu0,1,2
	Page - 56 -	

ISAF OFFSHORE SPECIAL REGULATIONS	
	Category
incident independent of the equipment carried by the parent vessel	
e) Where possible every PLB shall be registered with the appropriate authority associated with the country code in the hexadecimal identification (15 Hex ID) of the beacon. A beacon can be registered online with the Cospas-Sarsat IBRD if the country does not provide a registration facility and the country has allowed direct registration in the IBRD.	MoMu0,1,2
 5.07.2 It is strongly recommended that an immersion suit should be supplied to each crew member in a multihull in conditions where there is a potential for hypothermia 5.08 Diving Equipment 	Mu1,2,3,4
5.08.1 A yacht shall carry at least two diving suits each to cover the entire body and including gloves, fins and portable air supplies.	MoMu0

Category

SECTION 6 - TRAINING

6.01	At least 30% but not fewer than two members of a crew, including the skipper shall have undertaken training within the five years before the start of the race in both 6.02 topics for theoretical sessions, and 6.03 topics which include practical, hands-on sessions.	MoMu1,2
6.01.2	Every member of a crew including the skipper shall have undertaken training as in OSR 6.01	MoMu0
6.01.3	It is strongly recommended that all crew members should undertake training as in OSR 6.01 at least once every five years	MoMu1,2
	Except as otherwise provided in the Notice of Race, an in-date certificate gained at an ISAF Approved Offshore Personal Survival Training course shall be accepted by a race organizing authority as evidence of compliance with Special Regulation 6.01. See Appendix G - Model Training Course, for further details.	MoMu0,1,2
6.02	Training Topics for Theoretical Sessions	
	care and maintenance of safety equipment	MoMu0,1,2
6.02.2	storm sails	MoMu0,1,2
6.02.3	damage control and repair	MoMu0,1,2
6.02.4	heavy weather - crew routines, boat handling, drogues	MoMu0,1,2
6.02.5	man overboard prevention and recovery	MoMu0,1,2
6.02.6	giving assistance to other craft	MoMu0,1,2
6.02.7	hypothermia	MoMu0,1,2
6.02.8	SAR organisation and methods	MoMu0,1,2
6.02.9	weather forecasting	MoMu0,1,2
6.03	Training Topics for Practical, Hands-On Sessions	MoMu0,1,2
6.03.1	liferafts and lifejackets	MoMu0,1,2
6.03.2	fire precautions and use of fire extinguishers	MoMu0,1,2
6.03.3	communications equipment (VHF, GMDSS, satcomms, etc.)	MoMu0,1,2
6.03.4	pyrotechnics and EPIRBs	MoMu0,1,2
6.04	Routine Training On-Board	**
6.04.1	It is recommended that crews should practice safety routines at reasonable intervals including the drill for	**

ISAF OF SHORE SI ECIAL REGULATIONS	Category
man-overboard recovery	
6.05 Medical Training	MoMu0
6.05.1 At least one member of the crew shall have a valid STCW 95 A-VI/4-2 (Proficiency In Medical Care) certificate or equivalent	MoMu0
6.05.2 In addition to 6.05.1 another member of the crew	MoMu0
At least two members of the crew	MoMu1
At least one member of the crew	MoMu2
shall have a first aid certificate completed within the last five years meeting any of the following requirements:	
 i) A certificate listed on the ISAF website www.sailing.org/specialregs of MNA recognised courses 	
ii) STCW 95 First Aid Training complying with A-VI/1-3 – Elementary First Aid or higher STCW level	
6.05.3 At least one member of the crew shall be familiar with First Aid procedures, hypothermia, drowning, cardio-pulmonary resuscitation and relevant communications systems (see OSR 6.02.7 and 6.03.3).	MoMu3,4
6.05.4 An example model first aid training course is included in Appendix N.	**
6.06 Diving Training	MoMu0
6.06.1 At least 30% of the crew shall have received appropriate diving training to enable them to carry out basic repairs underwater and to provide assistance if necessary in recovery of a man overboard	MoMu0
Page - 59 -	

APPENDIX A part I

Minimum Specifications for Yachtsmen's Liferafts for liferafts manufactured prior to 1/03

Appendix A does not cover liferafts intended for category 0 races

1.0 General design

Liferaft(s) capable of carrying the whole crew shall meet the following requirements:

- a) Stowage see Special Regulation 4.20.2
- b) Must be designed and used solely for saving life at sea
- c) The liferaft shall be so constructed that, when fully inflated and floating with the cover uppermost, it shall be stable in a seaway
- d) The construction of the liferaft shall include a canopy or cover, which shall unless specified by the national Authority or Notice of Race automatically be set in place when the liferaft is inflated. This cover shall be capable of protecting the occupants against injury from exposure, and means shall be provided for collecting rain. The cover of the liferaft shall be of a highly visible colour.
- e) The liferaft shall be fitted with a painter line and shall have a lifeline becketed round the outside. A lifeline shall also be fitted round the inside of the liferaft
- f) The liferaft shall be capable of being readily righted by one person if it inflates in an inverted position
- g) The liferaft shall be fitted at each opening with efficient means to enable persons in the water to climb on board
- h) The liferaft shall be contained in a valise or other container, so constructed as to be capable of withstanding hard wear under conditions met with at sea. The liferaft in its valise or other container shall be inherently buoyant
- i) The buoyancy of the liferaft shall be so arranged as to achieve a division into an even number of separate compartments, half of which shall be capable of supporting out of the water the number of persons which the liferaft is fit to accommodate, without reducing the total supporting area.
- j) The number of persons which an inflatable liferaft shall be permitted to accommodate shall be equal to:
 - i) the greatest whole number obtained by dividing by 0.096 the volume, measured in cubic metres of the main buoyancy tubes (which for this purpose shall include neither the arches nor the thwarts if fitted) when inflated, or
 - ii) the greatest whole number obtained by dividing by 3720 the area measured in square centimetres of the floor (which for this

purpose may include the thwart or thwarts if fitted) of the liferaft when inflated whichever number shall the less

- k) The floor of the liferaft shall be waterproof and unless otherwise prescribed by a National Authority or Notice of Race, shall be capable of being sufficiently insulated against the cold either:
 - i) by means of one or more compartments which the occupants can inflate if they so desire, or which inflate automatically and can be deflated and re-inflated by the occupants; or
 - ii) by other equally efficient means not dependent on inflation

2.0 Equipment

- a) one buoyant rescue quoit, attached to at least 30 metres of buoyant line
- b) one safety knife and one bailer
- c) two sponges
- d) one sea anchor or drogue permanently attached to the liferaft (compliance with ISO 17339 or equivalent is recommended)
- e) two paddles
- f) one repair outfit capable of repairing punctures in buoyancy compartments
- g) one topping-up pump or bellows
- h) one waterproof electric torch
- i) three hand-held red distress flare signals in accordance with SOLAS regulation 36
- j) six anti-seasickness tablets for each person which the liferaft is deemed fit to accommodate
- k) instructions on a plastic sheet on how to survive in the liferaft
- the liferaft shall be inflated by a gas which is not injurious to the occupants and the inflation shall take place automatically either on the pulling of a line or by some other equally simple and efficient method. Means shall be provided whereby a topping-up pump or bellows may be used to maintain pressure

3.0 Marking of liferafts

- 3.1 Each liferaft shall be clearly marked with the yacht's name or sail number or identification code on:-
- a) the canopy
- b) the bottom
- c) the valise or container
- d) the certificate
- 3.2 Numbers and letters on the liferaft shall be as large as possible and in a strongly contrasting colour. Marine grade retro-reflective material shall be appropriately fitted to every raft.

APPENDIX A part II

Appendix A does not cover liferafts intended for category 0 races

The ISAF liferaft

The ISAF liferaft specification (OSR Appendix A part II) was published in 2002 pending completion of ISO standard 9650 and served the offshore community well.

As ISO 9650 is now widely available ISAF is following previously-established policy to promote the ISO standard as its primary reference. It is the intention of ISAF that the ISAF specification will continue to be an acceptable alternative although manufacturers may choose to no longer market products under the ISAF name. The complete ISAF liferaft specification is at www.sailing.org/specialregs

Please refer to the text of Special Regulations for further details.

Chairman Special Regulations Liferaft Working Party November 2007

APPENDIX B A Guide to ISO and other standards

Application and Development Policy

Whenever possible a relevant ISO Standard, CEN Norm, SOLAS regulation or other internationally-recognised standard is called up by OSR. Changes and developments in international standards are reviewed by the Special Regulations sub Committee and may replace part of Special Regulations. Significant changes will when possible affect new yachts and/or new equipment only.

ISO

ISO, the International Organization for Standardization is a world-wide federation of national standards bodies (ISO member bodies). The work of preparing International Standards is normally carried out through ISO Technical Committees. Each member body interested in a subject for which a Technical Committee has been established has the right to be represented on that committee. International organisations governmental and non-governmental, including eg ISAF, take part in the work. Copies of International Standards may be obtained from a national standards body. The following International Standards (or Draft Standards) are mentioned in Special Regulations:-

ISO	Subject	Special
standard		Regulation
8729-1	marine radar reflectors	4.10
8729-2	marine radar reflectors	4.10
9650	liferafts	Appendix A
		Part II
11812	watertight & quick draining cockpits	3.09
12401	deck safety harness	5.02
	(also published as EN 1095)	
12402	Personal Flotation Devices	5.01
12215	hull construction standards	3.03
12217-2	assessment of stability and buoyancy	3.04.4, 3.05
15085	guardlines (lifelines) trampolines, nets,	3.14, 3.15
	stanchions, hooking points	
17339	sea anchors	4.27

CEN

CEN standards (Norms) are developed in Europe by CEN (European Committee for Standardization – Committée Européen de Normalisation) which publishes ENs (European Norms) and which works closely with ISO. In OSR the following are mentioned:-

EN standard	Subject	Special
		Regulation
394,399	lifejacket accessories	5.01
396	lifejackets	5.01
1095	deck safety harness	5.02
	(also published as ISO 12401)	
1913-1-3	immersion suits	5.07

ABS

ABS Guide for Building and Classing Offshore Yachts. This Guide to scantlings (construction standards) was originally published by ABS (American Bureau of Shipping) in co-operation with the Offshore Racing Council. A plan approval service formerly offered by ABS has been discontinued. However, copies of the Guide are available from the ISAF office. Designers and builders may provide written statements to confirm that they have designed and built a yacht in accordance with the original Guide or ABS-approved derivatives (see OSR Appendix M).

RCD

The RCD (Recreational Craft Directive) is published with the authority of the EC under which "notified bodies" may approve construction standards of yachts which may then be entitled to display a CE mark permitting sale in the EC (see OSR 3.03 and Appendix M).

SOLAS

The SOLAS (Safety of Life At Sea) Convention is published by IMO (International Maritime Organisation) at which ISAF has Consultative Status. SOLAS Chapter III, Regulation 3, 10 refers to the LSA (Life Saving Appliances) Code (published as a separate booklet) to which OSR makes the following references:-

ISAF OFFSHORE SPECIAL REGULATIONS Appendix B

LSA Code	Subject	Special Regulation
Chapter III, 3.1, 3.2,	Flares (pyrotechnics)	4.23
3.3	,	
Chapter II, 2.2.3	Lifejacket lights	5.01
Chapter IV, 4	Liferafts	4.20
Chapter II, 2.3	Immersion suits	5.07.1
Chapter II, 2.5	Thermal protective	Appendix A Part II
-	aids	

Addresses

CEN Central Secretariat, rue de Stassart 36, B-1050 Brussels, Belgium tel +32 2 550 08 11 fax +32 2 550 08 19 www.cenorm.be

ISO Central Secretariat, 1 rue de Varembé, Case Postale 56, CH-1211 Genéve 20, Switzerland email: central@isocs.iso.ch tel +41 22 749 01 11 fax + 41 22 733 34 30 www.iso.org

IMO International Maritime Organization, 4 Albert Embankment, London EC1 7SR, Great Britain email: info@imo.org tel +44 207 735 7611 fax +44 207 587 3210 www.imo.org

APPENDIX C

Standard Inspection Card

- Please note that this appendix is not comprehensive but only a guide for use by Race Organisers. Add items as appropriate. A copy of the card should be given to the yacht in advance.
- PERSON IN CHARGE please prepare the boat and sign the card.

VACUT

• **INSPECTORS** mark each item with a tick or cross in the check box. Write an additional report if necessary. Show the card to the person in charge and return card with report to the Race Committee as soon as possible.

Y	ACH I		
_	ail No		
	lumber of crew this race		
	iferaft total capacity		
	MPORTANT inspection is carried out only	•	•
	mit or reduce the complete and unlimited	d responsibili	ty of the owner and
	ne person in charge.		1.11
	hereby declare that I am the owner or p		
	ead and understood Special Regulations	•	cular 1.02.1, 1.02.2,
a	nd 1.02.3 (Responsibility of Person in Ch	arge)"	
C	ianad		
	igned Printed		
-	lame		
			
_			
L)ate		
	ate BELOW DECK		
Е		 Special	Completed
E	BELOW DECK	Special Regs	Inspection /
E	SELOW DECK On one or more berths show the collowing:-	Regs	
E	BELOW DECK On one or more berths show the ollowing:- How many safety harness and lines?	Regs 5.02.2	Inspection /
E	BELOW DECK On one or more berths show the collowing:- How many safety harness and lines? Coloured flags in new harness lines?	Fegs 5.02.2 5.02	Inspection /
E	Deck on one or more berths show the collowing:- How many safety harness and lines? Coloured flags in new harness lines? How many extra safety harness lines?	5.02.2 5.02 5.02.2	Inspection /
E	Deck on one or more berths show the collowing:- How many safety harness and lines? Coloured flags in new harness lines? How many extra safety harness lines? How many lifejackets?	5.02.2 5.02 5.02.2 5.02	Inspection /
E	BELOW DECK On one or more berths show the collowing:- How many safety harness and lines? Coloured flags in new harness lines? How many extra safety harness lines? How many lifejackets? Foghorn	5.02.2 5.02 5.02.2 5.02.2 4.09	Inspection /
E	BELOW DECK On one or more berths show the collowing:- How many safety harness and lines? Coloured flags in new harness lines? How many extra safety harness lines? How many lifejackets? Foghorn Flashlight + spare batteries and bulbs	5.02.2 5.02 5.02.2 5.02	Inspection /
E	BELOW DECK On one or more berths show the collowing:- How many safety harness and lines? Coloured flags in new harness lines? How many extra safety harness lines? How many lifejackets? Foghorn Flashlight + spare batteries and bulbs Hi-powered flashlight/spotlight +	5.02.2 5.02 5.02.2 5.02 4.09 4.07.1(b)	Inspection /
E	Deck on one or more berths show the collowing:- How many safety harness and lines? Coloured flags in new harness lines? How many extra safety harness lines? How many lifejackets? Foghorn Flashlight + spare batteries and bulbs Hi-powered flashlight/spotlight + appropriate spares	5.02.2 5.02 5.02.2 5.02 4.09 4.07.1(b)	Inspection /
E	BELOW DECK On one or more berths show the collowing:- How many safety harness and lines? Coloured flags in new harness lines? How many extra safety harness lines? How many lifejackets? Foghorn Flashlight + spare batteries and bulbs Hi-powered flashlight/spotlight +	5.02.2 5.02 5.02.2 5.02 4.09 4.07.1(b) 4.07.1(a)	Inspection /
E	BELOW DECK On one or more berths show the collowing:- How many safety harness and lines? Coloured flags in new harness lines? How many extra safety harness lines? How many lifejackets? Foghorn Flashlight + spare batteries and bulbs Hi-powered flashlight/spotlight + appropriate spares rigging cutters	5.02.2 5.02 5.02.2 5.02 4.09 4.07.1(b) 4.07.1(a)	Inspection /
E	Deck on one or more berths show the collowing:- How many safety harness and lines? Coloured flags in new harness lines? How many extra safety harness lines? How many lifejackets? Foghorn Flashlight + spare batteries and bulbs Hi-powered flashlight/spotlight + appropriate spares rigging cutters first aid kit and manual	5.02.2 5.02 5.02.2 5.02 4.09 4.07.1(b) 4.07.1(a) 4.16 4.08	Inspection /

ISAF OFFSHORE SPECIAL REGULATIONS Appendix C

is keel-stepped mast heel restrained?	3.12
engine permanently installed and	3.28.1
securely covered?	
heavy-weather jib (if not rigged on deck-	4.26.4(b),
see below)	(f)
stowage chart with location of principal	4.12
items of safety equipment	
heavy movable objects securely	2.03.2
fastened in place?	
BELOW DECK also show the following:-	
How many valid liferaft certificate(s)?	4.20
in date liferaft certificate(s)?	4.20
rating certificate(s) signed by owner?	20
rating certificate(s) expiry date(s)?	
radar reflector data sheet (if not 18"	4.10
octahedral) declaring at least 10m2	
RCS	
charts (not solely electronic)	4.11
Structural requirement conformity	3.03.
Stability requirement conformity	3.04.
406MHz EPIRB - identity number?	4.19
serviced?	4.19
	6.01
Statement(s) of training completed by	6.01
how many crew? ON DECK	
	2.00.2/b)
block companionway hatch shut	3.08.3(b)
show retaining device connected to	3.08.4(b)
washboard(s)	(ii)
show retaining device connected to	3.23.4
bilge pump handle(s)	4.00.4(1)
rig the storm jib (or if none, the heavy	4.26.4(a),
weather jib) with jib sheets ready for	(e)
use	1.00.1
rig the trysail with sheets ready for use	4.26.4
can trysail be set without removing	4.26.4(b)
mainsail from luff groove or mainsail	4.20.4(8)
cars from track?	
install equipment for steering without	4.15.1(b)
the rudder - has it been tried?	T. 10. 1(b)
rig radar reflector at least 4.0m above	4.10
the water as it would be used	7.10
	3.27
prepare to demonstrate nav lights both	0.21
main and reserve	

ISAF OFFSHORE SPECIAL REGULATIONS Appendix C

across deck? (ii are lifelines taut? 3. show jackstays rigged for use 4. static safety lines at work stations? how 4. many? & 5. MAN OVERBOARD	.14.2 .04 .04.2(b)
across deck? (ii are lifelines taut? 3. show jackstays rigged for use 4. static safety lines at work stations? how many? & 5.	.14.2 .04 .04.2(b)
are lifelines taut? show jackstays rigged for use 4. static safety lines at work stations? how many? MAN OVERBOARD	.14.2 .04 .04.2(b)
static safety lines at work stations? how 4. many? MAN OVERBOARD	.04.2(b)
static safety lines at work stations? how 4. many? MAN OVERBOARD	.04.2(b)
many? & 5. MAN OVERBOARD	
MAN OVERBOARD	.02.5(b)
date and place of last MoB drill?	
acto and place of last Mob allit:	.04.1
how many of this crew has done MoB 6.	.04.1
drill on this boat?	
PYROTECHNICS (FLARES)	
	.23
have laid out for inspection.	
	.23
SOLAS?	
red parachute flares -how many? All 4. SOLAS?	.23
white hand flares -how many? 4.	.23
	.23
can crew members describe ""blind"" 4. how these flares operate?	.23
INSPECTOR'S REPORT TO RACE COMMIT I inspected the above yacht on (date):Location:Comments:	TEE

APPENDIX D

For information only Quickstop and Lifesling

MAN OVERBOARD – QUICK STOP AND THE LIFE SLING (OR SEATTLE SLING)

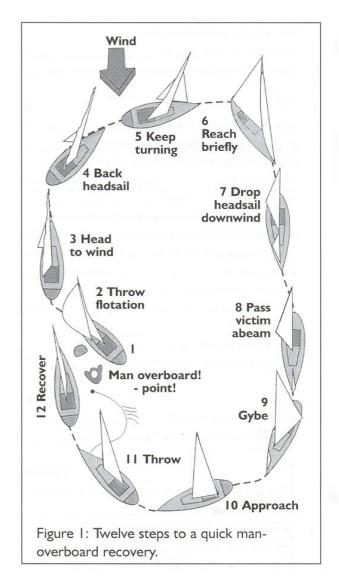
When a crew member goes over the side recovery time is of the essence. In an effort to come up with a recovery system that is simple and lightning quick, the US Yacht Racing Union Safety at Sea Committee, the US Naval Academy Sailing Squadron, the Cruising Club of America Technical Committee and the Sailing Foundation of Seattle, Washington, joined forces to conduct extensive research and sea trials. The result of their collaboration is the "Quick-Stop" method of man-overboard recovery.

The hallmark of this method is the immediate reduction of boat speed by

turning to windward and then manoeuvring slowly, remaining near the victim. In most cases, this is better than reaching off, then gybing or tacking and returning on a reciprocal course.

QUICK-STOP

- 1. Shout "man overboard" and detail a crew member to spot and point to the victim's position in the water. The spotter should not take his eyes off the victim (see Figure 1).
- 2. Provide immediate flotation. Throw buoyant objects such as cockpit cushions, life rings and so on. These objects may not only come to the aid of the victim, but will "litter the water" where he went overboard and help your spotter to keep him in view. Deployment of the pole and flag (dan buoy) requires too much time. The pole is saved to "put on top" of the victim in case the initial manoeuvre is unsuccessful.
- **3. Bring boat head-to-wind** and beyond (see Figure 1).
- **4. Allow headsail to back** and further slow the boat.



- **5. Keep turning with headsail backed** until wind is abaft the beam.
- **6. Head on beam-to-broad reach course** for two or three lengths then go nearly dead downwind.
- **7. Drop the headsail** while keeping the mainsail centred (or nearly so). The jib sheets are not slacked, even during the dousing manoeuvre, to keep them inside the lifelines.
- 8. Hold the downward course until victim is abaft the beam.
- 9. Gybe.
- **10.** Approach the victim on a course of approximately 45 degrees to 60 degrees off the wind.
- **11. Establish contact** with the victim with heaving line or other device. The Naval Academy uses a "throwing sock" containing
- 75 feet of light floating line and a bag that can be thrown into the wind because the line is kept inside the bag and trails out as it sails to the victim.
- 12. Effect recovery over the windward side.

Quickstop Under Spinnaker

The same procedure is used to accommodate a spinnaker.

Follow the preceding instructions. As the boat comes head-to-wind and the pole is eased to the head stay, the spinnaker halyard is lowered and the sail is gathered on the fore deck. The turn is continued through the tack and the approach phase commences.

Quickstop in Yawls & Ketches

Experiment with your mizzen sail. During sea trials, it was found best to drop the mizzen as soon as possible during the early phases of Quick-Stop.

Quickstop Using Engine

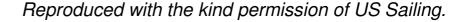
Use of the engine is not essential, although it's advisable to have it running in neutral, during Quick-Stop in case it is needed in the final approach. Check first for trailing lines!

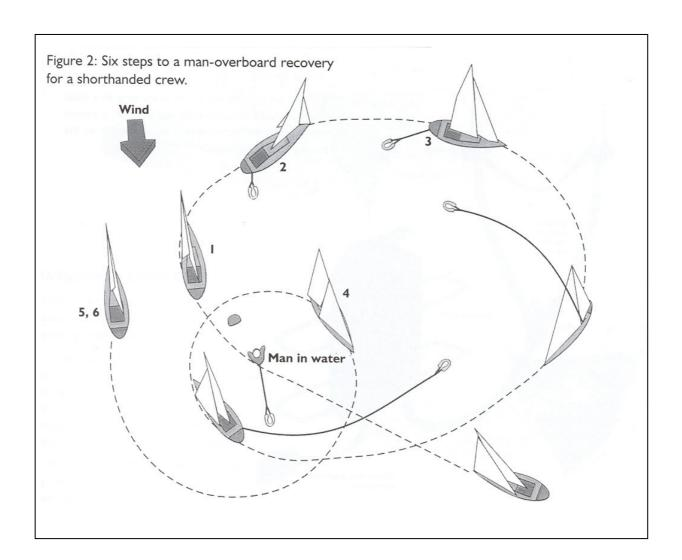
SHORTHANDED CREWS

When there are only two people sailing together and a man-overboard accident occurs, the remaining crew member may have difficulty in handling the recovery alone. If the victim has sustained injuries, getting him back aboard may be almost impossible. The Quick-Stop method is simple to effect by a singlehander, with only one alteration to the procedure: the addition of the "Lifesling", a floating horsecollar device that doubles as a hoisting sling. The Lifesling is attached to the boat by a length of floating line three or four times the boat's length.

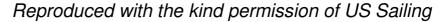
When a crew member falls overboard the scenario should proceed as follows:

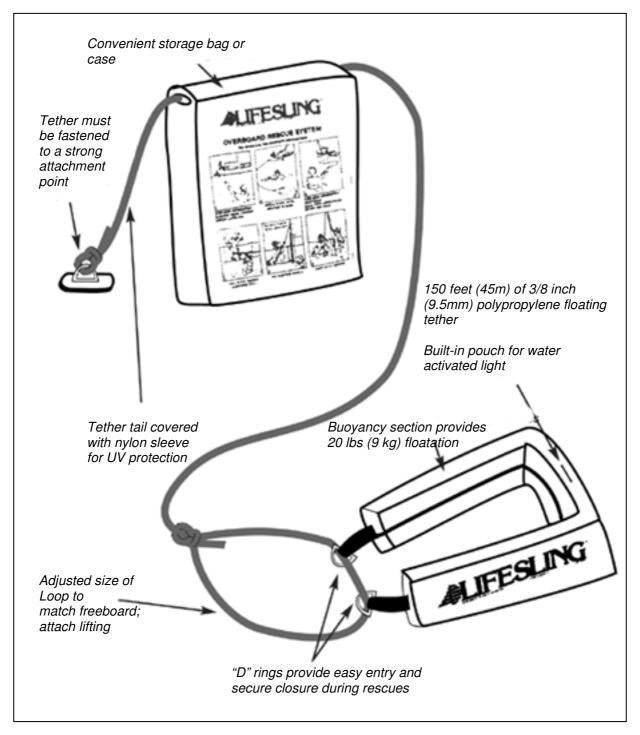
1. A cushion or other flotation is thrown while the boat is brought IMMEDIATELY head-to-wind, slowed and stopped.





2. The Lifesling is deployed by opening the bag on the stern pulpit and dropping the sling into the water. It will trail astern and draw out the line.





3. Once deployed, the boat is sailed in a wide circle around the victim with the line and sling trailing. The jib is allowed to back from head-to-wind, increasing the rate of turn.


ISAF OFFSHORE SPECIAL REGULATIONS Appendix D

- 4. Contact is established with the victim by the line and sling being drawn inward by the boat's circling motion. The victim places the sling over his head and under his arms.
- 5. Upon contact, the boat is put head-to-wind again, the headsail is dropped to the deck and the main is doused.
- 6. As the boat drifts slowly backward, the crew begins pulling the sling and the victim to the boat. If necessary, a cockpit winch can be used to assist in this phase, which should continue until the victim is alongside and pulled up tightly until he is suspended in the sling (so that he will not drop out). But see following page for advice on a horizontal lift, which is preferable when there's a choice.

PARBUCKLE DEVICE

This is an alternative to the hoisting rig. A patent version is known as the Tri-buckle. Another version is rectangular, like a climbing net. The net, or triangle of strong porous material, is clipped to the toe rail, the triangle top or net extremity clipped to a halyard extension. The casualty is manoevred or dragged alongside into the triangle or net then rolled onto the deck by hoisting the halyard.

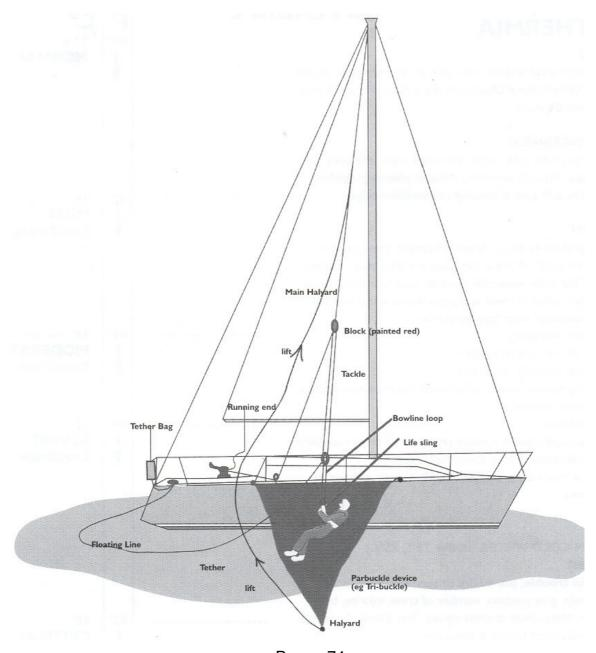
Hypothermic aftershock may be minimised by this method which keeps the casualty essentially horizontal.



THE HOISTING RIG

Note: Since the hoisting rig was developed, more evidence has emphasised the value in keeping a victim horizontal particularly after long or hypothermic immersion. A parbuckle or horizontal lift is highly desirable (see below).

- 1. With the floating tether line, haul the victim alongside, preferably on the windward side, from amidships to the quarter, wherever there are available cleats and winches.
- 2. Pull up on the tether line (with winch assistance, if necessary) to get the victim's head and shoulders out of the water and cleat it. The victim is now safe.
- 3. Attach a three-or four-part tackle to the main halyard, haul it up to a predetermined point, about 10 feet above the deck or high enough so that the victim can be hoisted up and over the lifelines. Cleat off the halyard.
- 4. Attach the lower end of the tackle to the (previously sized) loop in the tether line that passes through the D-rings of the sling.
- 5. Reeve the running end of the tackle through a sheet block or snatch block on deck and put it on a cockpit winch. Hoist the victim aboard by winching it on the running end of the tackle.



Page - 74 -

APPENDIX E

Hypothermia

WHAT IS IT?

A condition in which exposure to cold air and/or water lowers body core temperature. Death can result from too low a brain and heart temperature.

WHY BE CONCERNED?

Hypothermia, even mild cases, decreases crew efficiency and increases risk of costly accidents. *Proper planning against hypothermia can give a winning competitive edge.*

PREVENTION

- Wear warm clothing and a lifejacket/harness. Have proper foul-weather kit for all crew. Dry suits are excellent. Insulate all areas of the body, especially the high heat-loss areas: head, neck, armpits, sides of chest and groin. Keep warm and dry, but avoid sweating; wear layered clothes.
- · Rotate watch frequently.
- Get plenty of rest, prevent fatigue.
- Eat and drink normally, no alcohol.
- Prevent dehydration; watch urine colour (drink more if colour becomes more intense).
- Avoid seasickness.
- Take into account special medical problems of crew members.
- Regularly train crew in Man Overboard recovery.
- Have two or more crew trained in CPR (Cardio-pulmonary Resuscitation).

SURVIVAL IN COLD WATER (under 75 °F, 25 °C)

- If boat is in trouble, put on dry or survival suits if carried. Radio for help; give position, number of crew, injuries, boat description. Make visual distress signals. Stay below if possible. Remain aboard until sinking is inevitable.
- If going overboard, launch life raft and EPIRB (Emergency Position Indicating Radio Beacon). Take grab bag, visual distress signals and waterproof hand-held VHF. Get into raft, stay out of water as water conducts heat out of the body 20 times faster than air. Remain near boat if practicable.
- If in the water, crew should stay together near the boat. This makes everyone easier to find, helps morale. Enter life raft, keep dry suit or survival suit on if worn.
- If not wearing dry suit or survival suit, make sure you wear a lifejacket, keep clothes and shoes on for some insulation and flotation. Keep hat on to protect head. Get all or as much of body out of water as soon as possible into raft or swamped boat or onto flotsam. Avoid swimming or treading water, which increases heat loss. Minimise

ISAF OFFSHORE SPECIAL REGULATIONS Appendix E

exposed body surface. A splashguard accessory on the lifejacket greatly improves resistance to swallowing seawater and also accommodates involuntary "gasping" when plunged into cold water.

WARNING

- First aid for severe and critical hypothermia is to add heat to stabilise temperature only. Rapid re-warming, such as a hot shower or bath, may be fatal; it will, at least, cause complications. Allow body to re-warm itself slowly.
- Body core temperature lags behind skin temperature during re-warming. Keep victim protected for extended period after apparent full recovery or medical help arrives. Many hours are required for full return to normal temperature even though victim says he has recovered.
- Always assume hypothermia is present in all man overboard situations in which victim has been exposed for more than 10–15 minutes
- Victims may also be suffering from near drowning, thus needing oxygen. Observe for vomiting.
- In a helicopter rescue, protect victim including the head from rotor blast wind chill

HYPOTHERMIA FIRST AID ALL CASES

- · Keep victim horizontal
- Move victim to dry, shelter and warmth
- Allow to urinate from horizontal position
- Handle gently
- Remove wet clothes cut off if necessary
- Apply mild heat (comfortable to your skin) to head, neck, chest and groin

 use hot water bottles, warm moist towels
- Cover with blankets or sleeping bag; insulate from cold including head and neck
- · Report to Doctor by radio

HYPOTHERMIA FIRST AID MILD CASES

- Primary task is to prevent further heat loss and allow body to rewarm itself
- Give warm, sweet drinks no alcohol no caffeine
- · Apply mild heat source to stabilise temperature and/or
- Re-heat to point of perspiring
- Keep victim warm and horizontal for several hours

MODERATE CASES

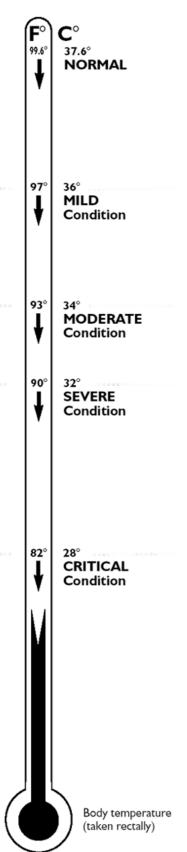
- Same as above
- Offer sips of warm liquid only if victim is fully conscious and able to swallow without difficulty – no alcohol – no caffeine
- Have victim checked by doctor

SEVERE CASES

- Obtain medical advice as soon as possible using your radio
- Assist victim, but avoid jarring him rough handling may cause cardiac arrest or ventricular fibrillation of heart
- No food or drink
- Observe for vomiting and be prepared to clear airway
- Ignore pleas of "Leave me alone, I'm OK" victim is in serious trouble keep continuous watch over victim
- Lay victim down in bunk, wedge in place, elevate feet, keep immobile; no exercise
- Apply external mild heat to head, neck, chest and groin keep temperature from dropping, but avoid too rapid a temperature rise

CRITICAL CASES

- Always assume the patient is revivable hypothermic victims may look dead don't give up – pulse very difficult to feel, breathing may have stopped
- Handle with extreme care
- Tilt the head back to open the airway look, listen and feel for breathing and pulse for one to two full minutes
- If there is any breathing or pulse, no matter how faint or slow, do not give CPR, but keep a close watch on vital sign changes
- Stabilise temperature with available heat sources, such as naked chest to back warming by other crew member (leave legs alone)
- If no breathing or pulse for one or two minutes, begin CPR immediately. Do not give up until victim is thoroughly warm alive or dead.
- Medical help imperative hospitalisation needed



RANGES OF HYPOTHERMIA SYMPTOMS MILD CONDITIONS (97-93°F, 36-34°C)

- Shivering, cold hands and feet
- · Still alert and able to help self
- · Numbness in limbs, loss of dexterity, clumsiness
- Pain from cold

MODERATE CONDITIONS (93-90°F, 34-32°C)

- Same as above
- Confusion, loss of time estimation and reasoning power

SEVERE CONDITIONS (90-82°F, 32-28°C)

- Shivering decreases or stops
- Further loss of reasoning and recall, confusion, abnormal behaviour.
- Victim appears drunk; very clumsy, slurs speech, denies problem and may resist help
- Unable to help themselves
- · Victim semiconscious to unconscious
- Muscular rigidity increasing

CRITICAL CONDITIONS (82°F, 28°C and below)

- Unconscious, may look dead
- · Little or no apparent breathing
- Pulse slow and weak, or no pulse found
- Skin cold, may be bluish-grey colour
- Very rigid

Note: Most physical symptoms vary with each individual and may be unreliable indicators of core body temperature. Only a low temperature rectal thermometer gives reliable core temperature (the mouth cools too rapidly). In general, as body temperature fails, symptoms will increase.

Reproduced by kind permission of US Sailing, Box 209, Newport, RI 02840, USA and Richard Clifford.

APPENDIX F

Drogues and Sea Anchors

TERMINOLOGY

The term "*drogue*" generally means a device dragged from the stern of a vessel which continues to make steerage way through the water but at reduced speed. The term "*sea anchor*" generally means a device streamed from the bows of a vessel practically halted in the water by the action of the sea anchor.

LIFERAFTS

Every liferaft has a sea anchor supplied as part of its equipment. A sea anchor is critical to the safe use of a liferaft and dramatically reduces the chance of liferaft capsize. Its secondary function is to limit drift. A spare sea anchor may be carried in a grab bag. Sea anchors in liferafts should comply with ISO 17339 and the opportunity should be taken at service intervals to ensure this.

DROGUES ON YACHTS

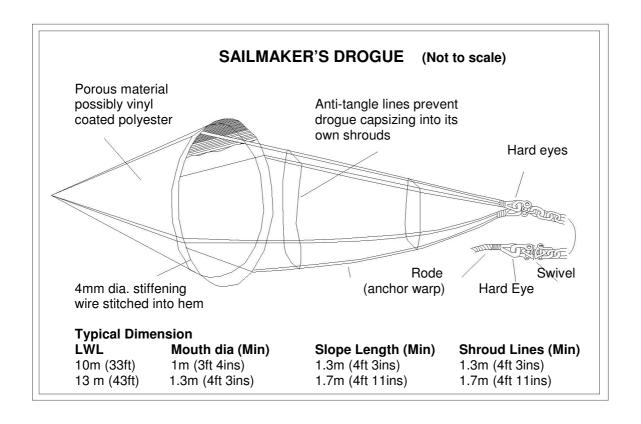
A number of research programmes have been conducted including one for the RORC by the Southampton University Wolfson Unit. In tests drogue deployment repeatedly prevented typical yacht forms from being slewed sideways and rolled in heavy breaking seas.

Deployment of a drogue over the stern means that heavy water will break over that part of the yacht, so all openings must be properly secured shut.

A "series-drogue" invented by Donald Jordan has the ability to continue to provide drag even if part of the device is "surfing" under a wave crest.

SEA ANCHORS ON YACHTS

The most common form of sea anchor for yachts is the "parachute" anchor developed from aviation parachutes. Specialist manufacturers have accumulated much data to demonstrate the effectiveness of the device which can enable a vessel to take seas bows-on, reduce drift to the order of one knot, and resist capsize.



APPENDIX G TRAINING Model Training Course Offshore Personal Survival

With acknowledgements to IMO (International Maritime Organisation), AYF (Australian Yachting Federation) and RYA (Royal Yachting Association) whose publications have been consulted in the preparation of Appendix G.

INTRODUCTION

- 1 Purpose of the model course. To help provide training under ISAF Offshore Special Regulation Section 6. The model course is not the only means of providing such training. Other courses meeting the needs of Section 6 may apply to the appropriate MNA for ISAF Approval (see Introduction paragraph 7).
- 2 Use of the model course. The chief instructor should review the experience and knowledge of the trainees before the course starts and revise details of the course plan accordingly. Trainees, who should have practical offshore sailing experience, should be encouraged to prepare for the course by familiarising themselves with the topics in Special Regulations 6.02 and 6.03. See also the reading list in A 4.2. Particular skills (e.g. First Aid or professional medical knowledge) when suitably documented, may be accepted to excuse a trainee from that part of the course.
- **Presentation.** The presentation may have to be repeated in various ways until the instructor is satisfied that the trainees have attained a good understanding of each topic.
- **4 Evaluation.** The final activities on each day are examinations, which should be used together with instructors' continuous assessments to provide a overall evaluation. The pass mark is to be taken as 60% in each of the marked units.
- **5 Implementation.** Detailed requirements are given below. Thorough preparation is the key to successful implementation of the course.

6 Structure of the model course.

Part A describes the framework for the course, with aims and objectives and notes on suggested teaching facilities and equipment.

Part B provides an outline of lectures, and practical sessions. A suggested timetable is included but it is more important that trainees achieve proficiency in the required skills than that a strict timetable is followed. **Part C** sets out the detailed syllabus.

7 ISAF Approved Training Courses and Trainee Certification.

- 7.1 The status of "ISAF Approved" together with authority to use the ISAF logo may only be awarded to a training course by an ISAF MNA (Member National Authority) who must be satisfied that the course delivers training as required by Special Regulation 6.01. A grant of approved status carries with it a duty on the MNA to ensure that the course provider continues to deliver appropriate training over the course of time. An annual review may be appropriate for this purpose. The MNA must remove approved status if and when it judges this necessary.
- 7.2 It is not necessary for a training course to follow Appendix G Model Training Course in order to receive approval as in 7.1 above. The overriding requirement is that the course must deliver the training required by Special Regulation 6.01.
- 7.2 An MNA which lacks experience in offshore training or for other reasons needs advice should contact the ISAF Secretariat Offshore and Technical Department. The OTAP is appointed by and reports to the ISAF Offshore Special Regulations sub-committee.
- 7.3 A sailor holding an in-date "pass" certificate (each has a validity of 5 years) from an ISAF Approved Offshore Personal Survival Course shall be accepted by a race organiser as having complied with the requirements of ISAF Offshore Special Regulation 6.01.
- 7.4 "Pass" certificates issued at an ISAF Approved course shall carry the statement "ISAF Approved Offshore Personal Survival Course" and may carry the ISAF logo.
- 7.5 Unless otherwise stated in the Notice of Race, it is not mandatory that a training course for compliance with SR 6.01 is "ISAF Approved" however this status is encouraged wherever possible.

Part A Framework

A1 Class Size The maximum recommended class size is 20. When smaller work groups are established, this will allow for about four in each group. A suggested minimum number for the class would be ten. Otherwise it is difficult to promote discussion in smaller work groups.

A2 Instructors should have:

- wide experience of offshore sailing including sailing in severe weather
- a thorough knowledge of the course material
- a thorough knowledge of the requirements of the ISAF Offshore Special Regulations
- a good understanding of teaching methods

A3 Facilities and equipment

- A 3.1 A suitable classroom is required with desks or tables and chairs. It should be possible to move the furniture around so that a variety of room arrangements can be used. Ideally, extra rooms will be available for when the class is split into groups, since each group should have a separate space in which to work.
- A 3.2 The main room should be provided with the following equipment:
 - a whiteboard or blackboard
 - a flip chart
 - writing materials for trainees
 - an overhead projector (OHP) for transparencies
 - a computer projector (with additional sound channel if not integral)
 - a video tape player compatible with the computer projector
 - a PC or laptop with CD-ROM drive, all compatible with the computer projector
 - a reflective screen designed for use with the computer projector
 - adequate electric sockets located so that the equipment can be positioned safely.
- A 3.3 Group rooms should be provided with a table and chairs and some form of board and writing materials.
- A 3.4 A video camera may be useful and should be compatible with the computer projector or alternatively must produce video tapes compatible with the video tape player.
- A 3.5 A warm-water swimming pool with all appropriate safety equipment, personnel and facilities making it suitable for demonstration and training with lifejackets and liferafts. A wave-generator may provide added realism.
- A 3.6 An outdoor location with appropriate safety equipment, personnel and facilities making it suitable for demonstration and training with pyrotechnics and fire extinguishers.

A4 Recommended Reference and Display Material

This section will be updated as information is submitted from MNA's. Course providers are encouraged to refer to materials relevant to their own areas of operation.

A 4.1 For the Instructors

Printed Material

- ISAF Offshore Special Regulations complete with separately-printed Appendices A2 (Liferafts) and G (the present document)
- ISAF RRS (The Racing Rules of Sailing)
- International Regulations for the Prevention of Collision at Sea
- Admiralty Summary of Notices to Mariners (NP 247)
- IAMSAR (International Aeronautical and Maritime Search and Rescue) manual, or manual for small craft (in preparation)
- ALRS (Admiralty List of Radio Signals) Volume 5 GMDSS (NP 285)
- SOLAS (Safety of Life At Sea Convention) Consolidated Edition
- International Life-Saving Appliance (LSA) Code
- Appropriate ISAF Member National Authority Training Booklet and the ISAF Guide to Offshore Personal Safety

Video Tapes

A Highway of Low Pressure

CD-ROMs

COSPAS-SARSAT

A 4.2 For the Trainees

A 4.2.1 Possession of:

- ISAF Offshore Special Regulations
- ISAF RRS (The Racing Rules of Sailing)
- International Regulations for the Prevention of Collision at Sea
- Admiralty Summary of Notices to Mariners (NP 247)
- IAMSAR (International Aeronautical and Maritime Search and Rescue) manual, or manual for small craft (in preparation).
- First Aid at Sea (Justins and Berry, published Adlard Coles) or equivalent
- Appropriate ISAF Member National Authority Training Booklet or where not available the ISAF Guide to Offshore Personal Safety

A 4.2.2 Knowledge of:

- ALRS (Admiralty List of Radio Signals) Volume 5 GMDSS (NP 285)
- SOLAS (Safety of Life At Sea Convention) Consolidated Edition
- International Life-Saving Appliance (LSA) Code

• International Medical Guide for Ships (WHO, World Health

A 4.2.3 Recommended further study:

- The Offshore Special Regulations Handbook by Alan Green (Adlard Coles)
- The Grab Bag Book (F & M Howorth, Adlard Coles)
- Instant Weather Forecasting (A Watts, Adlard Coles)
- Heavy Weather Sailing (A Coles & P Bruce, Adlard Coles)
- Essentials of Sea Survival (F Golden and M Tipton, Human Kinetics)

Part C Detailed Syllabus

paragraph numbers refer to session numbers in Part B

Session 1 Introduction

- 1.0 The instructor gives an overview of the course and administrative arrangements, and explains the assessment and exam procedures. If the course has ISAF Approval (see introduction paragraph 7) the certificate will be so endorsed. The instructor should also deliver a final course timetable.
- 1.1 The importance of training both in formal sessions and also as part of the routine in running a sailing yacht.
- 1.2 The importance of a "safety ethos"
- 1.3 The crew brief including safety equipment, stowage details, emergency procedures, responsibilities and how to send a Mayday call and use EPIRB and flares in case the skipper and key crew members are incapacitated. Show stowage chart required in Special Regulations: crew experience and fitness must be adequate
- 1.4 Responsibility of person in charge for safe conduct of vessel and oversight and direction of crew actions. Responsibility of crew members for their own safety and in the discharge of their duties, to contribute to the safety of the vessel and the rest of the crew.

Session 2 Care and maintenance of safety and other equipment

- 2.1 Routine to check, service, clean, dry, fit and adjust to wearer, and correctly store safety equipment. Give examples eg safety harness, inflatable lifejackets, liferafts etc.
- 2.2 Checks to continue under way including eg rigging (pins in place and undistorted, wires not fractured, running rigging not unduly chafed, shackles seized when appropriate), seacocks, stern gland, toilet plumbing, etc.
- 2.3 Availability of reserve navigation lights and general spares.
- 2.4 Marking of floating equipment with vessel name.
- 2.5 Check and overhaul dan buoy, jon buoy, MoB modules, lifeslings etc.

2.6 Understand that dormant water or dirt in a fuel tank may be kicked up and taken into the engine in very rough weather - ensure that engine oil and fuel filler caps etc are kept clean and secure.

Session 3 Storm sails

- 3.1 Storm and heavy-weather sails including those on board the trainee's boat.
- 3.2 How are they set?
- 3.3 Where are they stowed?
- 3.4 importance of practicing from time to time even in light weather.
- 3.5 Understand the changed pressures on the rig when using reduced sail in very heavy weather.
- 3.6 Dangers of heavy water breaking over the boat and carrying away poorly-stowed sails and sails set too low down.
- 3.7 Danger of heavy metal shackles in storm sails
- 3.8 Importance of bright colour in storm sails.
- 3.9 Value (in some boats) of lashing down the main boom in heavy weather and setting a trysail without the boom.

Session 4 Damage Control and Repair

- 4.1 Plan to minimise damage in forthcoming heavy weather
- 4.2 Remedial action including use of spare materials and tools to cope with:-
 - .1 loss of rudder/steering
 - .2 loss of mast
 - .3 flooding due to (a) collision damage forward, (b) amidships, (c) aft,(d) seacock failure
 - .4 stranding
 - .5 severe weather damage eg (a) hatch ripped off, (b) coachroof split
 - .6 loss of keel and/or capsize
 - .7 collision with another vessel, a submerged object (eg container), sea life, etc.

Session 5 Heavy Weather – crew routines, boat handling, drogues

- 5.1 Detailed examination of risks, solutions and contingency plans including crew routines for:-
 - .1 general working in exposed positions hooking on before leaving hatchway, remaining hooked on at all times (dual hooking), telling someone when going forward, when lifejackets and harnesses shall be worn, value of personal EPIRBs (PLBs) especially with on-board D/F
 - .2 preparation for rough weather secure stowage for moving items.

ISAF OFFSHORE SPECIAL REGULATIONS Appendix G

- .3 ensure jackstays rigged
- .4 rough weather operations
- .5 severe weather strategies
- .6 galley operations lee strops, preparing hot food in thermos containers in advance of heavy weather
- .7 importance of high visibility of yacht in heavy seaway: display of orange surface, use of white light or strobe light on deck or in rig (also of use on a dull day) consider flying radar reflector if robust type.
- 5.2 boat handling in a seaway noting in particular helming techniques and effect of conditions on boat and crew taking into account:-
 - .1 strength of wind
 - .2 duration of high wind
 - .3 length of fetch
 - .4 wave pattern
 - .5 definition of wave height and length including assessment methods
 - .6 wave refraction
 - .7 multiple wave patterns
 - .8 waves in tidal/current conditions
 - .9 predicting dangerous wave conditions
 - .10 angle of boat to a seaway and to individual waves
 - .11 early sail changes, sail change procedures, knowing the boat and its characteristics and tendencies
 - .12 heaving-to
 - .13 assessing options eg to stand off or cross a barred entrance
- 5.3 Effect of a drogue on a boat in severe weather

Session 6 Man overboard prevention and recovery

- 6.1 Prevention
 - .1 lifelines to be maintained in accordance with Special Regulations
 - .2 harness to be clipped on at night and in rough weather (see C5.1.1)
 - .3 drawback of plain harness hooks
 - .4 harness crotch straps prevent "slip-out"
 - .5 use the sea toilet in bad weather not the stern
 - encourage the use of shorter safety line and in particular lines with mid-line clips as being most adaptable (highlighting issues with being towed in the water at speed while in a harness and how a shorter line (less than 1m) both aids recovery and reduces potential risk particularly on high performance boats)

6.2 Recovery

- .1 well-drilled routine (see Special Regulations Appendix D)
- .2 "Mayday" on radio is valid if necessary
- .3 quickly accessible hoisting rig
- .4 value of horizontal lift and retention of horizontal position
- .5 procedure and team ready to re-clothe, re-warm and check recovered person for injury, advising shore if necessary
- .6 use of whistle, SOLAS-type lifejacket light, strobe light.

6.3 Search Patterns

- 1 Explain the most common standard search patterns for finding a lost MOB (Expanding Square Search, Creeping Line, Parallel Search and Sector Search)
- .2 Navigation consideration (establishing a datum and then what affects the position of the MOB relative to the boat and the ground)
- .3 Importance of search lights, the use of PLB and high visibility clothing

Session 7 Giving Assistance to other craft

- 7.1 Legal and rules requirements
 - .1 SOLAS obligations apply to all ships on all voyages**
 - .2 Racing Rules of Sailing**
 - .3 moral imperative
 - .4 communications obligations**
 - .5 log-keeping obligations**

- 7.2 manoeuvring close to a vessel sinking
 - .1 keep other vessel and shore informed
 - .2 be prepared to recover personnel from the water or a liferaft
 - .3 tactics if other vessel is on fire
- 7.3 understand that another yacht may be the only source of help.
- 7.4 towing and being towed

Session 8 Hypothermia

- 8.1 Actively counter its development by wearing proper protective clothing
- 8.2 Know the symptoms- shivering, irritability, lethargy, stumbling, slurred speech, loss of memory, victim feels cold, looks pale, breathing slow, pulse weak, leading to collapse and unconsciousness.
- 8.3 treatment see First Aid at Sea by Justins and Berry or other textbook

^{**}see supplement one (below)

ISAF OFFSHORE SPECIAL REGULATIONS Appendix G

- 8.4 do not give alcohol, rub the skin to warm, or give up resuscitation.
- 8.5 value of immersion suits, thermal protective aids (TPA's)

Session 9 SAR organisation and methods

- 9.1 with regard to the SAR authorities in the areas sailed, know:
 - .2 their landline number to advise them of passage planning if appropriate
 - .3 how to call them in emergency
 - .4 what facilities they have (and don't have)
 - .5 if helicopters are in use, know the sea-rescue system (hi-line, basket pick-up, winchman bridle, etc.) and whether a pick-up from a deck, in the water, or in a liferaft is preferred
 - .6 know what radio frequency to expect to use for direct contact
 - .7 know what fixed-wing aircraft may be deployed
 - .8 understand fixed-wing search patterns, signal flares
 - .9 have a knowledge of global SAR organisation
 - .10 how to cope with rescue attempts from passing ships
 - .11 knowledge of new IAMSAR for small craft

Session 10 Weather Forecasting

- 10.1 sources of weather forecasts
- 10.2 terms and definitions and their exact meaning
- 10.3 Beaufort wind scale compared with mph (statute miles per hour) and speed in knots (nautical miles per hour), and sea state scale. Know that wind gusts may exceed forecast speeds by 40% or more and wave height may exceed forecast height by 87% or more
- 10.4 logging own weather observations of cloud, wind, sea, barometer, sea temperature (sometimes critical) and air temperature, etc.: making own deductions
- 10.5 be prepared for local abnormalities

Session 11 Liferafts and Lifejackets (theory)

- 11.1 Liferafts (theory)
- 11.1.2 knowledge of liferaft standards: SOLAS, ISAF Appendix A Part II and ORC and ISO 9650 Part 1 Type 1 Group A plus OSR requirements.
- 11.1.3 stowage, care and servicing of liferafts
- 11.1.4 liferaft emergency packs
- 11.1.5 grab bag contents and application
- 11.1.6 two key elements in combating liferaft capsize drogue, ballast water pockets
- 11.1.7 the capsize mechanism and the re-righting procedure
- 11.1.8 when and how to launch a liferaft

- 11.1.9 protecting a liferaft in the minimum time it is alongside after launch
- 11.1.10 boarding a liferaft if possible dry: use of dry suits if possible
- 11.1.11 boarding a liferaft from the water: importance of boarding ramp and grab lines
- 11.1.12 crew organisation both before boarding and within liferaft:: signalling for help, watchkeeping, damage repair, medical, water, food, keeping up morale, psychology of survival.
- 11.1.13 knowledge of physiological shock of cold water and hypothermia (see session 8) and its effect on human performance in tasks like liferaft operation and survival.
- 11.1.14 use of SART (optional in grab bag).

Session 11.2 Lifejackets (theory)

- 11.2.1 Understand the terminology in your part of the world: know the difference between a 150N lifejacket (or equivalent title) capable of turning over an unconscious person in the water to the face-up position within 30 seconds, and a lesser device which may only aid buoyancy.
- 11.2.2 Understand the accessories required in Special Regulations: whistle, marine-grade retro-reflective material, yacht's or wearer's name
- 11.2.3 Understand the accessories and attributes recommended in Special Regulations: light in accordance with the SOLAS LSA code, compliance with EN376 (ISO 12402) or near equivalent, crotch strap, splash guard
- 11.2.3 Know the relative merits and methods of use of all-inflatable buoyancy and part-fixed, part-inflatable, automatic inflation, gas inflation on demand, mouth-only inflation.
- 11.2.3 Know the importance of a good fit, lifejacket organised for quick donning, compatibility with harness.

Session 12 Exam (1)

This exam is one of two. Time for answering questions -about 15 minutes, with 5 minutes for marking after swapping the papers amongst the class. Questions should be set to be answered quickly, eg multiple-choice, with at least two questions needing some narrative or listing. Overall assessment for the course will be a combination of the two exams plus the tutors' assessments during class and practical work. (See introduction paragraph 4)

Session 13 Liferafts and Lifejackets (practical)

.1 a pool with a wave-making facility will add realism

- .2 trainees to don shirt and trousers plus oilskins and to try swimming first without, then with 150N lifejackets. Majority of exercises with all trainees wearing 150N lifejackets.
- .3 inflate a liferaft and transfer a full complement into the raft (a) from the poolside (b) from the water (show difference between boarding with ramp and without): paddle the liferaft for a distance.
- .4 capsize a liferaft and have each trainee right the raft whilst swimming
- .5 trainees to haul into a raft one survivor who plays helpless
- .6 In fully-loaded raft trainees to check out all equipment, including that in grab bag, deploying or using everything including food and water.
- .7 trainee to attempt heliograph signalling (using spotlight in roof) from liferaft (more difficult if in wave-making pool).
- .8 trainees to operate WT VHF hand-held and WT hand-held GPS talking to instructor as if a rescue vessel.
- .9 trainees to try lifejackets both with and without crotch straps in place.
- .10 each trainee to experience use of the splashguard in wave conditions.
- .11 group to investigate ability of lifejacket to self-right.
- .12 forming circle in water to aid visibility/morale HELP/Huddle techniques
- .13 towing an unconscious person
- .14 assistance using throwing line to recover nearby survivor
- .15 the opportunity of using the pool may be taken to demonstrate MOB modules, Lifeslings, lifebuoys etc.
- .16 if a darkened pool is available, demonstrate retro-reflective tape.
- .17 trainees who depend on spectacles may consider having an indestructible pair as part of their personal survival kit.

Sessions 14/15 Fire precautions and fire fighting (theory and practical)

- .1 fire theory
- .2 most common causes of fire in small craft
- .3 prevention
- .4 equipment fire extinguishers, fire blankets, services, tested, maintained, fit for purpose. Advantages/ disadvantages of various types of extinguisher.
- .5 practical operation of fire extinguishers (actual fire is not required in this training course)

Sessions 16/17 Communications equipment (VHF, GMDSS, satcomms) (theory and practical)

- .1 VHF main installations and hand-helds.
- .2 Special Regulations requirements for VHF 25W output, masthead antenna, emergency antenna.
- .3 SSB (knowledge of email and other services via some shore stations, daily cruising yacht schedules, etc.).
- .4 Satcoms: A, B, C, D and M. Non-INMARSAT types (eg Iridium).
- .5 Terrestrial cellphones. Limitations.
- .6 GMDSS, DSC, AIS.
- .7 Aviation VHF and its use in SAR.
- .8 Obligation to log communications connected with distress working**

Sessions 18/19 Pyrotechnics and EPIRBs (theory and practical)

- .1 pyrotechnics required in Special Regulations: hand flares, parachute flares, smoke signals. Usage, precautions, range of visibility, duration, behaviour in high winds, altitude of parachute flares and avoiding conflict with aircraft, different operating mechanisms.
- .2 stowage of pyrotechnics including some for ready use.
- .3 use of white flares
- understand the operation of the 406 MHz EPIRB and its ancillary 121.5 beacon; the phasing out of 121.5 MHz as a distress alert system but its use in local area homing by SAR units and yachts with special-purpose D/F receivers on board in conjunction with PLB's.
- .5 understand the operation of ARGOS-type beacons.
- .6 understand the integration of distress beacons in the GMDSS framework.
- .7 Draw attention to Inmarsat Safety Services' web link: www.inmarsat.com/safety which contains a wealth of information about maritime safety and security including reception of maritime safety information via Inmarsat C or mini-C. It is useful for more than GMDSS alone.

Session 20 Exam (2)

This exam is one of two. Time for answering questions -about 15 minutes, with 5 minutes for marking after swapping the papers amongst the class. . Questions should be set to be answered quickly, eg multiple-choice, with at least two questions needing some narrative or listing. Overall assessment for the course will be a combination of the two exams plus the tutors' assessments during class and practical work. (See Introduction paragraph 4 for marking details).

^{**}see Supplement below

Supplement One

1 The Racing Rules of Sailing state:-

"1 SAFETY

1.1 Helping Those in Danger

A boat or competitor shall give all possible help to any person or vessel in danger"

2 SOLAS Convention Chapter V Regulation 33 (replaces old Regulation 10) states:-

"The master of a ship at sea which is in a position to be able to provide assistance, on receiving a signal from any source that persons are in distress at sea, is bound to proceed with all speed to their assistance, if possible informing them or the SAR service that the ship is doing so. If the ship receiving the distress alert is unable or, in the special circumstances of the case, considers it unreasonable or unnecessary to proceed to their assistance, the master must enter in the log-book the reason for failing to proceed to the assistance of the persons in distress and, taking into account the recommendations of the Organization++, inform the appropriate SAR service accordingly.

++Refer to the immediate action to be taken by each ship on receipt of a distress message in the IAMSAR Manual, as it may be amended."

Reference to the original text and its context is strongly recommended.

3 Annual Summary of Admiralty Notices to Mariners NP 247 Section 4 Paragraph 1 states:-

"The radio watch on the international distress frequencies, which certain classes of ships are required to keep when as sea, is one of the most important factors in the arrangements for the rescue of people in distress at sea, and every ship should make its contribution to safety by guarding one or more of these distress frequencies for as long as is practicable whether or not required to do so by regulation."

Part B Outline Timetable (2 pages)

ISAF Offshore Special Regulations Appendix G Model Training Course Part B Day 1

Session	SR Topic	theory*	practical	start stop
1	Introduction	00:30		11:00 11:30
	6.02.0 Training topics for theoretical sessions			
2	6.02.1 care and maintenance of safety equipment	00:15		11:30 11:45
3	6.02 2 storm sails	00:20		11:45 12:05
4	6.02.3 damage control and repair	00:20		12:05 12:25
5	6.02.4 "heavy weather – crew routines, boat handling, drogues"	00:25		12:25 13:00
_	break	01:00		13:00 14:00
6	6.02.5 man overboard prevention and recovery	00:30		14:00 14:30
7	6.02.6 giving assistance to other craft	00:15		14:30 14:45
8	6.02.7 hypothermia	00:20		14:45 15:05
_	break	00:15		15:05 15:20
9	6.02.8 SAR organisation and methods	00:30		15:20 15:40
10	6.02.9 weather forecasting.	00:30		15:40 16:10
. 0	6.03.0 Training topics to include practical, hand-on sessions	00.00		10110 10110
11	6.03.1 liferafts and lifejackets (theory)	00:30		16:10 16:40
12	exam	00:20		16:40 17:00
	Day 1 total tuition including breaks	06:00)	
	Day 1 net tuition		04:45	
	Day 1 net breaks		01:15	
	,	*includes br		

ISAF Offshore Special Regulations Appendix G Model Training Course Part B Day 2

Session	SR Topic	theory*	practical	start stop
13	liferafts and lifejackets (practical) break	00:15	02:00	09:00 11:00 11:00 11:15
14	6.03.2 fire precautions and fire fighting (theory)	00:15		11:15 11:30
15	6.03.2 fire precautions and fire fighting (practical)		00:30	11:30 12:00
16	6.03 3 communications equipment "(VHF, GMDSS, satcomms. etc- theory)"	00:20		12:00 12:20
17	6.03.3 communications equipment "(VHF, GMDSS, satcomms. etc- practice)"		00:25	12:20 12:45
	break	00:45		12:45 13:30
18	6.03.4 pyrotechnics and EPIRBs (theory)	00:20		13:30 13:50
19	6.03.4 pyrotechnics and EPIRBs (practical)		00:30	13:50 14:20
20	exam	00:20		14:20 14:40
	Day 2 total tuition including breaks	02:05	03:25	
	Day 2 net tuition	01:05	,	
	Day 2 net breaks	01:00		
	net total tuition including breaks net tuition net breaks	08:05 05:50 02:15		

Part D - Guidelines for an Offshore Personal Survival Refresher Course

For sailors whose certificates have expired, a refresher training course of about 8 hours training may be arranged. It should contain these sessions:

Session 1 (1 hr) Update on recent changes in Offshore Special

Regulations, national relevant documents or any

other changes of importance

Session 2 (1 hr) Update on new safety equipment

Session 3 (1 hr) Update on recent lessons learned from fatal

accidents and incidents in offshore races

Session 4 (1 hr) Update on national/regional changes in Maritime

Search and Rescue organisations, resources, locations etc as well as in relevant meteorological

services

Session 5 (2 hrs) In water training with life vests, liferafts, lifeslings etc

Session 6 (1½ hrs) Medical and/or fire-fighting training as appropriate

regarding national regulations.

Session 7 (½ hr) Written exam

Detailed contents are to be developed by the appropriate Member National Authority. After the course has been passed with accepted written exam, a new certificate for another five year period may be issued.

APPENDIX H

ISAF Code for the Organisation of Oceanic Races

An Oceanic Race is defined as any Offshore race over 800 miles.

- Organisers of Oceanic Races should consult with the SAR (Search and Rescue) authorities through whose areas a race is proposed to pass. Topics to be considered should among others be;
 - Mutual responsibilities
 - Resources
 - Satellite communications coverage
 - Position reporting systems
 - Safety equipment on board
 - Lessons learned from recent events
 - Exchange of communication addresses, phone numbers etc
- 2. A Risk Analysis should be made, covering topics like;
 - Meteorological conditions (icebergs, major currents, fogbanks, eddies etc)
 - Commercial traffic, separation zones etc
 - Stability requirements
 - SAR assets and coverage
 - · Piracy and other security matters etc
- 3. **Environmental aspects** as wild life protective zones should be considered.
- 4. A **Notice to Mariners** about the race should be produced, usually in cooperation with the organizers national authorities.
- 5. An **Organization Chart** shall be established with key appointments like the Race Director (when applicable), Chairman of the Race Committee, Principal Race Officer, Safety Officers, Medical Officer, media personnel etc.
- 6. The Race Organizer should from the participating boats require;
 - Crew lists with names, nationalities, contact details, PLB data and telephone numbers to next of kin
 - For all boats all data that is registered for radio and data communications like call signs, Maritime Mobile Service Identity(MMSI), EPIRBs etc
 - Boat details and descriptions (including electronic pictures)

- Owners/Helmsman declaration regarding liability
- 7. A **Race Control Centre** should be organized with Duty Officer 24/7. The watch roster should include relevant means to reinforce the working capacity. It may be appropriate to arrange a training course for the duty officers before the race, including potential incident scenarios. A visit for skippers and navigators to the Race Control Centre may be arranged before the start of major long races, if possible also to appropriate Maritime Rescue Co-Ordination Centres (MRCC).

At the Race Control Centre a Log Book should be maintained. A format for daily situation reports (sitreps) should be developed. A Voice recorder should be available to record radio communications and crisis management.

- 8. A **Safety Information Package** about the race, boat descriptions and details (including electronic pictures), safety equipment, radio communication and medical resources, key personnel at the Race Control etc should be distributed to participating boats as well as the appropriate MRCC's.
- 9. A **Crisis Management Group** should be organized with the Chairman of the Race Committee, the Safety officer, Medical officer and others as relevant. The team should include media and legal representatives from the organizing body.
- 10. A **Crisis Support Group** with psychologists, medical and clerical personnel should be available for major incidents, both for immediate support to crews and dependants as well as for crew debriefings at later stages. This may be arranged by the Race Committee or the authorities controlling the area.
- 11. There may occur incidents that are significant, but still not that serious that MRCC and SAR units will get engaged. For such incidents the Race Organizer should consider to maintain a network of contacts and resources across the racing area to be able to support with towing, transport of equipment etc.
- 12. The organizer shall produce a **Safety Contingency Plan**, including typical series of actions at accidents as derived from the Risk Analysis. One topic to be covered is when and how to contact dependants, sponsors etc at various stages of lost contact, requests for assistance or emergency calls.

- 13. All yachts shall be equipped to standards which at least comply with the relevant level of Special Regulations as adopted by ISAF. Additional requirements may be prescribed, like additional radio and medical equipment.
- 14. In accordance with Special Regulations, an adequate number of crew members on each yacht shall have **Survival Training**. Apart from the basic requirements for ISAF Personal Survival Course as stipulated in Spec Regs Annex G, the Race organizer can also prescribe;
 - What level of sailing together in the actual boat that may be required
 - Which practical training sequences that shall be required to by the crew to be performed, like MOB drills, helicopter evacuations etc.
- 15. A **Safety Check** should be performed before the start, it should include;
- Safety equipment
- Appropriate certificates for radio and satellite communication equipment
- Check of individual and collective training
- Endurance capacity and redundancy of capabilities characteristic for oceanic races like water provision, medical training etc The full responsibility for safety however always remains with the Person in Charge.
- 16. A **Positioning Reporting system** should be available, linked to the official race webpage.
- 17. **Meteorological services** may be allowed to be downloaded from public meteorological centres or may be centrally provided from the Race Organizer to reduce satcom costs.
- 18. Races shall be conducted in compliance with the ISAF Racing Rules of Sailing and the COLREGS, whenever it is appropriate for these rules and regulations to be applied. Special attention should be given to traffic separation zones and to give way to commercial traffic.
- 19. A race organizer when appropriate should, in addition to supplying the relevant SAR authorities of the event, also supply;
- a **Telemedical Service Assistance Service (TMAS)** or inform a TMAS that the organizers have available on demand the following;
- for each boat:
 - · a list of medicines and medical equipment
 - details of any TMAS or private medical service arranged by the boat
 - for each crew member:

ISAF OFFSHORE SPECIAL REGULATIONS Appendix H

- name and contact details of physician who certified the crew members fit for entry (when applicable)
- name and contact details of the crew members home physician
- methods for gaining quick access to medical records if necessary
- · details of first aid and medical training received

20. The **Notice of Race** may include;

- Insurance requirements
- Which individual and collective training that is required
- What meteorological data and forecasts that will be allowed
- Other matters as appropriate

21. The **Sailing Instructions** may include instructions;

- To continuously monitor VHF Channel 16
- To have the AIS active at all times or to activate the AIS in reduced visibility and passages with extensive commercial traffic
- For any other safety matters as appropriate

22 A **Lessons Learned meeting** about safety issues should be arranged after the race.

APPENDIX J CATEGORY 5 SPECIAL REGULATIONS for inshore races

Category 5 Special Regulations are intended for use in short races, close to shore in relatively warm and protected waters where adequate shelter and/or effective rescue is available all along the course, held in daylight only.

With the exception of recommended item 3.14 pulpits etc. for which see the main body of Special Regulations, all the items relevant to Category 5 are shown in Appendix J.

Category 5 - Part A Basic

The following regulations shall be observed:-

_	
Regula	ation Item
1.02	Responsibility of Person in Charge
	The safety of a yacht and her crew is the sole and
	inescapable responsibility of the person in charge who must do his best to ensure that the yacht is fully found,
	thoroughly seaworthy and manned by an experienced
	crew who have undergone appropriate training and are
	physically fit to face bad weather. He must be satisfied
	as to the soundness of hull, spars, rigging, sails and all gear. He must ensure that all safety equipment is
	properly maintained and stowed and that the crew know
	where it is kept and how it is to be used.
2.03.	suitability of equipment
1	All equipment required by Special Regulations shall:-
	a) function properly
	b) be regularly checked, cleaned and serviced
	c) when not in use be stowed in conditions in which deterioration is minimised
	d) be readily accessible
	e) be of a type, size and capacity suitable and adequate
	for the intended use and size of the yacht.
3.08	hatches & companionways
	3.08.1 No hatch forward of the maximum beam station
	shall open inwards excepting ports having an area of less than 0.071m ² (110 sq in).
•	· · · · · · · · · · · · · · · · · · ·

- 3.08.2 A hatch fitted forward of the maximum beam station, located on the side of the coachroof, opening into the interior of the boat ,and of area greater than 0.071m2 shall comply with ISO12216 design category A and and be clearly labelled and used in accordance with the following instruction: "NOT TO BE OPENED AT SEA" Attention is drawn to SR 3.02.1
- 3.08.3 A hatch shall be:
- a) permanently attached
- b) capable of being firmly shut immediately, and remaining firmly shut in a 180 degree capsize (inversion)
- c) and on monohulls so arranged as to be above the water when the hull is heeled 90 degrees. Hatches over lockers that open to the interior of the vessel shall be included in this requirement. A yacht may have a maximum of four (two on each side of centerline) hatches that do not conform to this requirement, provided that the opening of each is less than 0.071 sq m (110 sq in). Effective for boats of a series begun after January 1, 2009, a written statement signed by the designer or other person who performed the downflooding analysis shall be carried on board. For purposes of this rule the vessel's displacement condition for the analysis shall be the Light Craft Condition LCC (in conformity with 6.3 of the EN ISO 8666 standard and 3.5.1 of the EN ISO12217-2 standard). (Monohulls Only)
- 3.08.4 A companionway hatch shall:
- (a) be fitted with a strong securing arrangement which shall be operable from the exterior and interior including when the yacht is inverted
- (b) have any blocking devices:
- i capable of being retained in position with the hatch open or shut
- ii whether or not in position in the hatchway, secured to the yacht (e.g. by lanyard) for the duration of the race, to prevent their being lost overboard
- iii permit exit in the event of inversion

- 3.08.5 On monohulls if the companionway extends below the local sheerline and the boat has a cockpit opening aft to the sea the boat shall comply with one of the following:
- a) the companionway sill shall not extend below the local sheerline. Or
- b) be in full compliance with all aspects of ISO 11812 to design category A
- 3.08.6 On monohulls with a cockpit closed aft to the sea where the companionway hatch extends below the local sheerline, the companionway shall be capable of being blocked off up to the level of the local sheerline, provided that the companionway hatch shall continue to give access to the interior with the blocking devices (e.g. washboards) in place
- 3.08.7 On multihulls the companionway hatch extending below the local sheerline and shall comply with either (a) or (b):
- (a) be capable of being blocked off up to the level of the local sheerline, whilst giving access to the interior with the blocking devices (e.g. washboards) in place with a minimum sill height of 300 mm.
- (b) A companionway hatch shall be in compliance with ISO 11812 Watertight cockpits and quick-draining cockpits to design category B

3.09 cockpits

- 3.09.1 cockpits shall be structurally strong, self-draining quickly by gravity at all angles of heel and permanently incorporated as an integral part of the hull.
- 3.09.2 cockpits must be essentially watertight, that is, all openings to the hull must be capable of being strongly and rigidly secured
- 3.09.3 a bilge pump outlet pipe or pipes shall not be connected to a cockpit drain
- 3.09.4 A cockpit sole shall be at least 2% LWL above LWL (or in IMS yachts first launched before 1/03, at least 2% L above LWL)
- 3.09.5 a bow, lateral, central or stern well shall be considered a cockpit for the purposes of 3.09
- 3.09.6 In cockpits opening aft to the sea structural openings aft shall be not less in area than 50% maximum cockpit depth x maximum cockpit width

	 3.09.7 Cockpit volume i) age or series date before 4/92:- the total volume of all cockpits below lowest coamings shall not exceed 9% (LWL x maximum beam x freeboard abreast the cockpit). ii) age or series date 4/92 and after:- as in (i) above except that "lowest coamings" shall not include any aft of the FA station and no extension of a cockpit aft of the working deck shall be included in calculation of cockpit volume
	iii) IMS-rated boats may use instead instead of LWL, maximum beam, freeboard abreast the cockpit; the IMS terms L, B and FA. Cockpit drains
	Cockpit drain cross section area (after allowance for screens if fitted) shall be:-
	i) in yachts with earliest of age or series date before 1/72 or in any yacht under 8.5m (28ft) LOA - at least that of 2 x 25mm (one inch) unobstructed openings or equivalent
	ii) in yachts with earliest of age or series date 1/72 and later - at least that of 4 x 20mm (3/4 inch) unobstructed openings or equivalent
4.01.	sail numbers
1	Yachts which are not in an ISAF International Class or Recognized Class shall comply with RRS 77 and RRS Appendix G as closely as possible, except that sail numbers allotted by a State authority are acceptable

Category 5 - Part B Portable Equipment The following shall be provided:-

Regulation	Item
3.23.5 (e)	one manual bilge pump
3.23.5 (f)	one bucket of stout construction with at least 9 litres
	(2 UK gallons, 2.4 US gallons) capacity plus a
	lanyard
3.24.1 (b)	one compass (a hand-held is acceptable)
4.05.1	one fire extinguisher required if electrical system,
	engine or stove on board
4.06.1	one anchor
4.17	yacht's name on buoyant equipment

ISAF OFFSHORE SPECIAL REGULATIONS Appendix J

4.22.1 (a)	a lifebuoy with a drogue, or a lifesling without a drogue. Marine grade retro-reflective tape shall be fitted.	
4.24	a heaving line shall be provided of length 15m-25m (50ft-75ft) readily accessible to the cockpit or helm	
5.01.1	each crew member shall have a lifejacket as follows: (a) equipped with a whistle (b) fitted with marine grade retro-reflective tape (d) if inflatable, regularly checked for air retention (e) clearly marked with yacht's or wearer's name	

Category 5 - Part C Recommendations

Regulation	Item			
3.14	pulpits, stanchions, lifelines			
	-see main text of Special Regulations 3.14 etc.			
4.01.2	sail numbers for display when sails are down			
4.07.1 (a)	a flashlight			
4.08.2	a first aid kit			
4.11.1	a waterproof chart			
4.13	an echo sounder or lead line			
4.16	tools and spare parts			
4.24	a "throwing sock" type of heaving line - see			
	Appendix D			
4.26.9	mainsail reefing to reduce the luff by at least 60%, or			
	a storm trysail as in 4.26.6.			
5.01.2	lifejacket equipment or attribute:			
	(a) a lifejacket light in accordance with SOLAS LSA			
	code 2.2.3 (white, >0.75 candelas, > 8 hours)			
	(b) at least 150N buoyancy, arranged to securely			
	suspend an unconscious man face upwards at			
	approximately 45 degrees to the water surface, in			
	accordance with EN396 (ISO 12402) or near			
	equivalent			
	(c) a crotch strap or thigh straps			
	(d) a splashguard: see EN394.			
	(e) if inflatable, supplied with a compressed gas			
	inflation system			

APPENDIX K Moveable and Variable Ballast

Notwithstanding the maximum length limit of 24m in the standard, this Appendix invokes International Standard ISO 12217-2, Small craft – Stability and buoyancy assessment and categorization – Part 2: Sailing boats of hull length greater than or equal to 6m. The functions KFR (Knockdown Recovery Factor) and FIR (Inversion Recovery Factor) are defined in ISO 12217-2, except as modified by this Appendix.

This Appendix applies to Monohull Yachts only. Unless specifically stated, a requirement applies to Special Regulations Categories 0, 1, 2, 3 and 4. This Appendix does not apply to boats racing under Category 5.

1 Stability

1.1 Boat Condition

In the calculation of stability data:

- (a) Deck and other enclosed volume above the sheerline and cockpit volume shall be taken into account.
- (b) Mass shall be taken as Minimum Operating Mass as defined by ISO 12217-2, paragraph 3.5.3.

1.2 General Standards

In the assessment of ISO category for yachts fitted with moveable and/or variable ballast, ISO 12217-2, paragraph 6.1.4 b) shall not apply. Boats shall comply with paragraphs 6.2.3, 6.3.1 and 6.4. Calculations shall be for the ballast condition that results in the most adverse result when considering each individual stability requirement. ISO 12217-2 Annex C, paragraph C.3.3, first sentence, the word 'may' is replaced with 'shall'. ISO 12217-2 Annex C, paragraph C.3.4 shall not be used in the calculation of righting lever.

1.3 Knockdown Recovery

Boats with moveable/variable ballast shall comply with the following minimum values of Knockdown Recovery Factor (FKR) calculated in accordance with ISO 12217-2 paragraph 6.4.4 with the modification that the reference to ISO 8666 paragraph 5.5.2 changed to incorporate actual mainsail area and centre of effort. The lesser of FKR₉₀ and FKR₉₀ shall be used:

SR Category	0	1, 2	3	4
FKR	1.0	0.9	8.0	0.7

ISAF OFFSHORE SPECIAL REGULATIONS Appendix K

Boats with age date prior to 11/04 may seek dispensation from this section 1.3 by application to ISAF.

1.4 Capsize Recovery

For boats racing under Special Regulations Category 0, Regulation 3.04.1 is modified to read:

Either with, or without, reasonable intervention from the 3.04.1 crew, a yacht shall be capable of self-righting from an inverted position. Self righting shall be achievable with whether or not the rig is intact. Boats comply moveable/variable ballast shall with this requirement in flat water using manual power only and shall demonstrate that any equipment to be used in rerighting the boat is ready for use at all times and will function and is useable by the crew with the boat inverted. Re-righting the boat shall not require flooding any part of the boat.

Boats with moveable/variable ballast shall comply with the following minimum values of Inversion Recovery Factor (FIR) calculated in accordance with ISO 12217-2:

SR Category 0 FIR 0.9

Boats with age date prior to 11/04 may seek dispensation from this section 1.4 by application to ISAF.

APPENDIX L CATEGORY 6 SPECIAL REGULATIONS for inshore races

That Category 6 is defined as:-

Category 6 Special Regulations are intended for use in races where:-

- participating boats may not be self-sufficient
- the races are short in duration and close to a single manned shore base, in relatively warm and protected waters, in daylight and good visibility
- participating boats can be observed by race organisers at all times
- safety/rescue boats are available all along the course sufficient to enable any competitor to be returned to the shore base in a timely manner
- safety/rescue boats are of a suitable designed and properly equipped and are manned by adequately trained and competent personnel including, for each race, at least one skilled in first aid

That the Requirements for Category 6 are:-

Unless otherwise prescribed in Notice of Race and/or Sailing Instructions, where class rules include items of safety such rules shall override the corresponding part of these Regulation.

All equipment required by Special Regulations Category 6 shall:-

- function properly
- be regularly checked, cleaned and serviced
- when not in use be stowed in conditions in which deterioration is minimised
- be readily accessible
- be of a type, size and capacity suitable and adequate for the intended use and size of the boat.

All boats sailing in Category 6 shall be fitted with:-

• A strong point for the attachment of a tow and/or anchor line.

All boats sailing in Category 6 shall carry:-

- A personal flotation device (PFD) for each person aboard to ISO 12402-5 -Level 50 or equivalent
- A knife

ISAF OFFSHORE SPECIAL REGULATIONS Appendix L

- If the hull is not self-draining or is able to carry more than 150 litres of free water, a bucket or bailer of not less than 1 litre capacity
- If a trapeze harness is carried it shall be to ISO DIS 10862
- A paddle or means of propelling the boat when not under sail

APPENDIX M HULL CONSTRUCTION STANDARDS (SCANTLINGS) for Monohulls pre-2010 and Multihulls

M.1	A monohull with the earliest of Age or Series Date
	before the 1 January 2010 shall comply with OSR
	3.03.1, 3.03.2 and 3.03.3 or with this appendix. A
	multihull shall comply with this appendix.

MoMu0,1,2

Table 2

MoMu0,1,2 MoMu0,1,2

LOA	earliest of age or series date	race category
all	January 1986 and after	MoMu0,1
12m (39.4 feet) and over	January 1987 and after	MoMu2
under 12m (39.4 feet)	January 1988 and after	MoMu2

MoMu0,1,2

M.2 A yacht defined in the table above shall have been designed built, maintained, modified and repaired in accordance with the requirements of either:

MoMu0,1,2

a) the EC Recreational Craft Directive for Category A (having obtained the CE mark), or

MoMu0,1,2

b) the ABS Guide for Building and Classing Offshore Yachts in which case the yacht shall have on board either a certificate of plan approval issued by ABS, or written statements signed by the designer and builder which confirm that they have respectively designed and built the yacht in accordance with the ABS Guide.

MoMu0,1,2

c) ISO 12215 Category A, with written statements signed by the designer and builder which confirm that they have respectively designed and built the yacht in accordance with the ISO standard.

MoMu0,1,2

d) except that a race organizer or class rules may accept when that described in (a), (b), or (c) above is not available, the signed statement by a naval architect or other person familiar with the standards listed above that the yacht fulfills the requirements of

ISAF OFFSHORE SPECIAL REGULATIONS Appendix M

Category

(a), (b), or (c).

M.3 Any significant repairs or modifications to the hull, deck, coachroof, keel or appendages, on a yacht defined in table 2 shall be certified by one of the methods above and an appropriate written statement or statements shall be on board.

MoMu0,1,2

APPENDIX N MEDICAL TRAINING

Model Training Course for an "OSR Compliant First Aid Course"

Part 1 – Introduction

1 General

Below is the framework for an MNA to establish a minimum First Aid training course suitable for offshore racing.

2 Target

The target of this course is to provide the Person in Charge of an offshore racing yacht with a crew member that is capable of taking care of common injuries and illnesses on board, as well as to take charge of the immediate medical actions at a major incident on board. Furthermore to advise the Person in Charge when a request for outside assistance is needed, as well as to advise when to retire from the race and proceed to nearest harbour.

3 Use of the model course.

Instructors should have a knowledge of the unique situation of offshore sailing in terms of delivering medical care. It is suggested that instructors be suitably trained and ideally a medical doctor, paramedics or nurse.

For an MNA wanting to establish a course without the specialist knowledge to correctly train and administer instructors it is suggested that they approach a suitable training partner. Training partners could be STCW 95 training centres or land based first aid training providers who have personnel with suitable sailing experience but crucially an understanding of the liability issues. Should an MNA require advise please contact the ISAF Secretariat – Technical Department.

- **Evaluation.** The final activities of the day should be an examination, which should be used together with instructors' continuous assessments to provide an overall evaluation. The pass mark is to be taken as 70% in each of the marked/evaluated units.
- **5 Implementation** Detailed requirements are given below. Thorough preparation is the key to successful implementation of the course.

6 Literature

The following books further study and are not endorsed by ISAF but merely are books suitable for background reading:

Medical Emergency Afloat

ISAF OFFSHORE SPECIAL REGULATIONS Appendix N

- First Aid at Sea (Douglas Justin and Colin Berry, Adlard Coles Nautical, London) ISBN ISBN 9781408105993
- First Aid Afloat (Dr Robert Haworth) ISBN 9780906754887
- Skipper's Medical Emergency Handbook (Author Dr Spike Briggs, Dr Campbell Mackenzie) ISBN 9780713689372
- Doctor on Board: A Guide To Dealing With Medical Emergencies (Author Jurgen Hauert) ISBN 9781408112724
- MCA Ship Captain Medic book is now available free at http://www.mcga.gov.uk/c4mca/mcga07- home/workingatsea/mcga-medicalcertandadvice/mcga-dqs st shs ships capt medical guide.htm
- International Medical Guide for Ships, World Health Organisation, Geneva

General First Aid

• First Aid Manual 9th Edition (Author St John's Ambulance Brigade) ISBN 9781405335379

Non English Publications

- Pan Pan Medico A Bordo (http://www.panpan.it/)
- Le Guide de la medecine a distance, by Docteur J Y Chauve, published by Distance Assistance BP33 F-La Baule, cedex, France. An English translation is being planned.

Part 2 - Syllabus

The course is planned for 8 hours and includes following sessions;

Session 1 Introduction

- 1.0 Marine medical environment and characteristics
- 1.1 Literature

Session 2 First aid kits for the Special Regulations races categories

- 2.0 Cat 4 contents (recommendations)
- 2.1 Cat 2-3 contents (recommendations)
- 2.2 Cat 1-0 (if relevant)

Session 3 Tele medical communications

- 3.0 Support options (Medical advice services through official bodies)
- 3.1 Radio/Mobile phone options for support
- 3.2 Licences/certificates for VHF/HF radio communications

Session 4 First Aid – The basics

4.0 Basic anatomy/physiology

ISAF OFFSHORE SPECIAL REGULATIONS Appendix N

- 4.1 L-ABCDE (Scene safety, Airway and cervical spine control, Breathing, Circulation and bleeding, Disability, Expose and protect from the environment)
- 4.2 Stopping of serious external bleeding

Session 5 Offshore accidents and actions onboard

- 5.0 Typical accidents onboard (wounds, cuts, sprained wrist etc)
- 5.1 General illnesses, fatigue etc
- 5.2 Actions and treatment
- 5.3 Helicopter evacuation
- 5.4 Transfer of casualty to rescue vessel

Session 6 Special offshore medical conditions

- 6.0 Seasickness
- 6.1 Hypothermia (Person recovered from sea)
- 6.2 Dehydration
- 6.3 Brain concussion
- 6.4 Keeping the blood sugar level up (what to eat and drink)

Session 7 Cardiac and respiratory arrest

- 7.0 Cardiopulmonary resuscitation (CPR)
- 7.1 Artificial respiration
- 7.2 Use of Defibrillator

Session 8 Systematic Accident management

- 8.0 Damage and causality evaluation
- 8.1 Decisions and actions when to call for outside assistance, when to retire and proceed to nearest harbour
- 8.2 Observation and treatment of patients

Session 9 Psychology Treatment

- 9.0 Human reactions in distress
- 9.1 Treatment of psychological breakdowns
- 9.2 Crisis group management
- 9.3 Debriefing procedures

Session 10 Practical training

- 10.0 CPR
- 10.1 Patient observations and treatment
- 10.2 Radio medical training
- 10.3 Decision making When to call for assistance, when to retire?

Session 11 Examination

11.0 A questionnaire of 25 questions, requirement >70 % correct

